Oklahoma Educational Indicators Program

Profiles 2002 District Report Volume 1 or 2



Education Oversight Board

Pete Churchwell, Chairman
Ed Long, Vice-Chair
Kenneth Bridges
Gerald Dickerson
Ron Dryden
Don McCorkell
Karen Yarbrough
Senator Penny Williams
Representative Barbara Staggs

Office of Accountability

Robert Buswell, Executive Director Matt Hesser, Assistant Director Jerry (Yu-Chao) Hsieh, Database Design Analyst Leonard Hall, Contracting Coordinator

Prepared in Cooperation with:

Oklahoma State Department of Education
Oklahoma State Regents for Higher Education
Oklahoma Department of Career & Technology Education
Oklahoma Office of Juvenile Affairs
ACT Corporation, The College Board
All Oklahoma Public Schools

This publication was prepared by the Office of Accountability as authorized by Title 70 of the Oklahoma Statutes, Section 3-118 and 1210.5331. It was printed by the Oklahoma Department of Career and Technology Education Printing Services Section, as authorized by the Education Oversight Board. Four Hundred Copies have been prepared at a cost of \$6,944.00. Copies have been deposited with the Publications Clearinghouse of the Oklahoma Department of Libraries. April 2003.



Education Oversight Board / Office of Accountability

T. D. "Pete" Churchwell, Chairman • Dr. Floyd Coppedge, CEO • Robert Buswell, Executive Director

April 25, 2003

TO THE CITIZENS OF OKLAHOMA:

It is with great pleasure that we issue "PROFILES 2002," prepared by the Office of Accountability. This series of reports is the yearly capstone for the Oklahoma Educational Indicators Program, a system set forth in the Oklahoma Educational Reform Act of 1990 (House Bill 1017) to assist you in assessing the performance of **your** public schools. "PROFILES 2002" furnishes reliable and valuable information to the public, especially parents, students, educators, lawmakers, and researchers.

"PROFILES 2002" consists of three publications, a "STATE REPORT," a "DISTRICT REPORT," and the "SCHOOL REPORT CARDS." These publications are the result of a collaborative effort headed by the Office of Accountability and include data from the following sources: the Oklahoma State Department of Education, the Oklahoma State Regents for Higher Education, the Oklahoma Department of Career and Technology Education, the Office of Juvenile Affairs, a school survey administered directly by the Office of Accountability, as well as other sources.

The Education Oversight Board and the Office of Accountability are pleased to be your partners in education and are committed to the improvement of Oklahoma's public education system. We welcome any comments or suggestions that you may wish to offer. Please feel free to call, write, or attend one of the regularly scheduled board meetings.

Sincerely,

T.D. Churchwell, Chairman Education Oversight Board



TABLE OF CONTENTS

Oklahoma Educational Indicators Program Overview	vii
Introduction & Methodology	ix
Districts Included in this Report (Alphabetical Listing of School Districts in Volumes 1 and 2)	xi
The District Report Layout	xv
The Community Grouping Model	xvi
Explanation of Terms and Data	xix
THE DISTRICT REPORT	
Individual District Reports (Alphabetical by County)	1
Appendix A	A1
Index by County	
Appendix B	B1
Index by Community Group	
Appendix C	C1
Breakdown of Expenditures in the Eight Areas	



OKLAHOMA EDUCATIONAL INDICATORS PROGRAM OVERVIEW

"Profiles 2002" is the fulfillment of the reporting requirement of the Oklahoma Educational Indicators Program. The Oklahoma Educational Indicators Program was established in May of 1989 with the passage of Senate Bill 183 (SB 183), also known as the Oklahoma School Testing Program Act. It was codified as Section 1210.531 of Title 70 in the Oklahoma statutes. In this action, the State Board of Education was instructed to "develop and implement a system of measures whereby the performance of public schools and school districts will be assessed and reported without undue reliance upon any single type of indicator, and whereby the public, including students and parents, may be made aware of: the proper meaning and use of any tests administered under the Oklahoma School Testing Program Act, relative accomplishments of the public schools, and of progress being achieved." Also, "the Oklahoma Educational Indicators Program shall present information for comparisons of graduation rates, dropout rates, pupilteacher ratios, and test results in the context of socioeconomic status and the finances of school districts."

In April of 1990, House Bill 1017 (HB 1017), also known as the Oklahoma Educational Reform Act, was signed into law by the Governor. The legislation was reaffirmed by a vote of the people the following year. The portions of the bill most directly affecting the Oklahoma Educational Indicators Program were codified under Oklahoma statutes Title 70, Sections 3-116 through 3-118. Section 3-118 created the Office of Accountability. Section 3-116 created the Education Oversight Board which "shall have oversight over implementation of this act (HB 1017) and shall govern the operation of the Office of Accountability." Section 3-117 provided that the Secretary of Education shall be the chief executive officer of the Office of Accountability and have executive responsibility for the Oklahoma Educational Indicators Program and the annual report required of the Education Oversight Board.

The Secretary of Education, through the Office of Accountability: (1) monitors the efforts of the public school districts to comply with the provisions of the Oklahoma Educational Reform Act and the Oklahoma School Testing Program Act; (2) identifies districts not making satisfactory progress towards compliance; (3) recommends appropriate corrective action; (4) analyzes revenues and expenditures relating to common education, giving close attention to expenditures for administrative expenses; (5) makes reports to the public concerning these matters when appropriate; and (6) submits recommendations regarding funding for education or statutory changes whenever appropriate.

In May of 1996, Section 3-116 and Section 1210.531 of Title 70 were both amended by Senate Bill 416 (SB 416), Sections 1 and 2. Section 1 provided the Education Oversight Board with full control of and responsibility for the Educational Indicators Program. Section 2 placed the Office of Accountability, its personnel, budget and expenditure of funds solely under the direction of the Education Oversight Board.

INTRODUCTION & METHODOLOGY

"Profiles 2002" consists of three components: (1) the State Report, (2) the District Report and (3) individual School Report Cards. Each component of "Profiles 2002" divides the information presented into three major reporting categories: (I) community and environment information, (II) educational program and process information, and (III) student performance information. This methodology is meant to mirror the real-world educational process. Students have a given home and community life, they attend a school with a varied make up of teachers and administrators who deliver education through different processes and programs, and finally, all of these factors come to bear on student performance.

The specific scope of each "Profiles 2002" component is as follows:

State Report: This component contains many tables, graphs, and maps, all with accompanying text, concerning state-level information for the major categories of measurement. The most recent data covers the 2001-02 school year. Wherever possible, tables and graphs will cover multiple years in order that trends may be observed. Also, national comparisons have been added based on data availability and comparability.

<u>District Report</u>: This component contains a two-page spread for each school district in the state and depicts indicator information in graphic and tabular form for the 2001-02 school year.

School Report Cards: This component includes a report card for each of the 1,801 individual school sites in the state. The School Report Cards include demographic and financial information about the district and specific information about the individual school site. This information includes enrollment counts, achievement test scores, community involvement, information about teachers, and other site-specific information. Each report card also contains space for comments from the school principal. The principal is encouraged to provide information such as scores for any standardized testing conducted beyond the requirements of state law, highlights of a mission or policy that is unique to the school, and recognition of special programs or student and staff achievements. Once the principal has added his or her comments, it is required by state law that they distribute copies of the School Report Card to the parents.

Each of the three components has data organized into three major reporting categories:

- I) The <u>Community Characteristics</u> category includes community and contextual information. It features demographic data for persons residing within the boundaries of the school district as of April of 2000. In the District Report, communities have been placed into one of 16 groups based on a socioeconomic factor and the number of students the district serves. This grouping methodology allows districts to be compared to other districts serving similar communities, as well as to state averages in each of the three reporting sections.
- II) The <u>District Educational Process</u> category includes program and process information. It depicts how each school district delivers education to its students.

III) The <u>Student Performance</u> category provides a broad array of student performance information

Each of the "Profiles 2002" components reports information using the same three categories and by design are directly comparable. For a comprehensive view of education in a given region of the state, one would start with the State Report, focus more closely by moving to the District Report, and then finally looking at the School Report Cards for information specific to each school within a given district. Each document reports information that is similar between the different levels of operation.

Regarding the gathering of data, the Office of Accountability is the secondary user of the majority of the information presented in the "Profiles 2002" reports. The Office of Accountability relies on agencies such as the Oklahoma State Department of Education, the Oklahoma State Regents for Higher Education, the Oklahoma Department of Career and Technology Education, and several others to supply the required information in a timely, accurate and usable fashion. The information is then combined across agencies by the Office of Accountability to generate meaningful statewide statistics regarding the educational performance of students. Consequently, the Office of Accountability does not control the methods used to collect, or the categories used to report, the majority of the data presented.

As a general rule, information is reported a year after the fact. Statistics are collected at the close of the school year, and are then verified and analyzed prior to publication. While this process is taking place, there are schools closing and others opening. Only those public schools that were open during the reporting period are included in the indicator reports. Finally, because most educational indicators relate to mainstream public school students, the "Profiles 2002" reports exclude information pertaining to alternative schools and special education centers (except where specifically mentioned). For these reasons, some of the statistics included may vary from those reported by the state agency/office charged with collecting the information.

When evaluating education, it is important to remember that no single score, ratio, or measurement can quantify the academic soundness of a state, district, school, or student. The various factors that contribute to the educational process must be evaluated while paying attention to their interrelationship. Complicating this is the fact that people have differing views on what comprises quality education. Some feel small schools with low student-teacher ratios are most important. Others believe facilities and course offerings have the most influence; and yet, others may only be concerned with a particular test score or budgetary expenditure. Therefore, "Profiles 2002" presents a host of meaningful educational statistics, and readers are free to evaluate educational entities based on the factors they feel are most important in the educational process.

DISTRICTS INCLUDED IN THIS REPORT

There were 543 individual districts in Oklahoma during the 2001-02 school year. For this reason, the District Report has been divided into two volumes, Volume 1 reports on districts in counties Adair through Lincoln and Volume 2 reports on those in counties Logan through Woodward. The following tables display the districts in each volume alphabetically followed by the page number on which the report appears.

ALPHABETICAL LISTING OF SCHOOL DISTRICTS IN VOLUME 1 of 2

District	Page	District	Page	District	Page
ACHILLE	36	CANTON	32	FARRIS	18
AGRA	265	CARNEGIE	47	FELT	94
ALEX	177	CARNEY	266	FLETCHER	111
ALLEN-BOWDEN	125	CARTER (CLOSED)	27	FLOWER MOUND	112
ALTUS	209	CASHION	234	FORGAN	25
AMBER-POCASSET	178	CAVE SPRINGS	2	FORT COBB-BROXTON	50
ANADARKO	44	CEMENT	48	FORT TOWSON	87
ARAPAHO	140	CHANDLER	267	FOX	67
ARDMORE	65	CHATTANOOGA	109	FRIEND	181
ARKOMA	248	CHEROKEE	14	GAGE	159
ARNETT	157	CHICKASHA	180	GARBER	165
ATOKA	16	CHISHOLM	161	GEARY	33
BALKO	23	CLEORA	145	GERONIMO	113
BANNER	55	CLINTON	142	GOODLAND	88
BEAVER	24	COALGATE	103	GRACEMONT	51
BELL	1	COLBERT	40	GRAND VIEW	75
BENNINGTON	37	COLCORD	146	GRANITE	193
BIG PASTURE	117	COLEMAN	219	GRANT	89
BINGER-ONEY	45	COTTONWOOD	104	GREASY	4
BISHOP	107	COVINGTON-DOUGLAS	162	GROVE	147
BLACKWELL	226	CYRIL	49	GYPSY	129
BLAIR	210	DAHLONEGAH	3	HARMONY	19
BLUEJACKET	120	DARLINGTON	57	HEALDTON	68
BOISE CITY	93	DAVENPORT	268	HEAVENER	252
BOKOSHE	249	DEER CREEK-LAMONT	189	HENNESSEY	236
BOONE-APACHE	46	DEPEW	127	HINTON	52
BOSWELL	86	DICKSON	66	HOBART	240
BRAMAN	227	DOVER	235	HODGEN	253
BRIDGE CREEK	179	DRUMMOND	163	HOLDENVILLE	205
BRIGGS	74	DRUMRIGHT	128	HOLLIS	195
BRISTOW	126	DUKE	211	HOWE	254
BUFFALO	196	DURANT	41	HUGO	90
BUFFALO VALLEY	244	DUSTIN	204	HULBERT	76
BURLINGTON	13	EL RENO	58	HYDRO-EAKLY	53
BUTLER	141	ELDORADO	212	INDIAHOMA	114
CACHE	108	ELGIN	110	JAY	148
CADDO	38	ELK CITY	28	KANSAS	149
CALERA	39	ELMORE CITY-PERNELL	169	KAW CITY	228
CALUMET	56	ENID	164	KELLYVILLE	130
CALVIN	203	ERICK	29	KENWOOD	150
CAMERON	250	FANSHAWE	251	KEOTA	198
CANEY	17	FARGO	158	KETCHUM	121

District	Page	District	Page	District	Page
KEYES	95	NORWOOD	80	STILWELL	9
KEYS	77	OAKS-MISSION	153	STRATFORD	174
KIEFER	131	OILTON	136	STRINGTOWN	21
KILDARE	229	OKARCHE	239	STROUD	271
KINGFISHER	237	OKEENE	34	STUART	207
KINTA	199	OLIVE	137	SWINK	92
KREMLIN-HILLSDALE	166	OLNEY	105	TAHLEQUAH	83
LANE	20	OLUSTEE	214	TALIHINA	262
LAVERNE	197	PANAMA	257	TALOGA	155
LAWTON	115	PANOLA	245	TEMPLE	118
LE FLORE	255	PAOLI	172	TENKILLER	84
LEACH	151	PAULS VALLEY	173	TERRAL	217
LEXINGTON	97	PEAVINE	6	THOMAS-FAY-CUSTER	143
LINDSAY	170	PECKHAM	231	TIMBERLAKE	15
LITTLE AXE	98	PEGGS	81	TISHOMINGO	224
LOMEGA	238	PIEDMONT	61	TONKAWA	233
LONE GROVE	69	PIONEER	185	TUPELO	106
LONE STAR	132	PIONEER-PLEASANT VALE	167	TURPIN	26
LONE WOLF	241	PLAINVIEW	70	TUSHKA	22
LOOKEBA SICKLES	54	PLAINVIEW	96	TUTTLE	187
LOST CITY	78	POCOLA	258	UNION CITY	63
LOWREY	79	PONCA CITY	232	VERDEN	188
MANGUM	194	POND CREEK-HUNTER	191	VICI	156
MANNFORD	133	POTEAU	259	VINITA	122
MANNSVILLE	220	PRAGUE	270	WAKITA	192
MAPLE	59	PRETTY WATER	138	WALTERS	119
MARYETTA	5	RAVIA	223	WAPANUCKA	225
MAYSVILLE	171	RED OAK	246	WATONGA	35
McCURTAIN	200	RINGLING	215	WATTS	10
MEDFORD	190	RIVERSIDE	62	WAUKOMIS	168
MEEKER	269	ROBIN HILL	102	WAURIKA	218
MERRITT	30	ROCK CREEK	42	WEATHERFORD	144
MIDDLEBERG	182	ROCKY MOUNTAIN	7	WELCH	123
MILBURN	221	RUSH SPRINGS	186	WELLSTON	272
MILFAY	134	RYAN	216	WESTVILLE	11
MILL CREEK	222	SAPULPA	139	WESTVILLE	208
MINCO	183	SAYRE	31	WHITE OAK	124
MONROE	256	SEILING	154	WHITE OAK WHITE ROCK	273
	99	SHADY GROVE	82	WHITE ROCK WHITEBEAD	
MOORE				WHITEFIELD	175 202
MOSELEY MOSS	152	SHADY POINT	260 160		
	206	SHATTUCK		WHITESBORO	263
MOUNDS MOUNTAIN VIEW-GOTEBO	135	SILO	43	WILBURTON WILSON	247
	242	SKELLY	8		72
MUSTANG	60	SNYDER	243	WISTER	264
NAVAJO	213	SOPER	91	WOODALL	85
NEWKIRK	230	SPIRO	261	WYNNEWOOD	176
NINNEKAH	184	SPRINGER	71	YUKON	64
NOBLE	100	STERLING	116	ZANEIS	73
NORMAN	101	STIGLER	201	ZION	12

ALPHABETICAL LISTING OF SCHOOL DISTRICTS IN VOLUME 2 of 2

District	Page	District	Page	District	Page
ADA	421	COLLINSVILLE	512	HARDESTY	498
ADAIR	288	COMANCHE	490	HARRAH	357
AFTON	389	COMMERCE	390	HARTSHORNE	411
ALBION	444	COPAN	530	HASKELL	329
ALINE-CLEO	282	CORDELL	534	HAWORTH	309
ALLEN	422	COWETA	524	HAYWOOD	412
ALVA	537	COYLE	274	HENRYETTA	368
ANDERSON	376	CRESCENT	275	HILLDALE	330
ANTLERS	445	CROOKED OAK	353	HOLLY CREEK	310
ASHER	430	CROWDER	408	HOMINY	381
AVANT	377	CRUTCHO	354	HOOKER	499
BARNSDALL	378	CUSHING	400	IDABEL	311
BARTLESVILLE	528	DALE	432	INDIANOLA	413
BATTIEST	303	DAVIDSON	505	INOLA	460
BEARDEN	344	DAVIS	324	JENKS	514
BEGGS	366	DEER CREEK	355	JENNINGS	398
BELFONTE	476	DENISON	305	JONES	358
BERRYHILL	509	DEWAR	367	JUSTICE	467
BETHANY	351	DEWEY	531	JUSTUS-TIAWAH	461
BETHEL	431	DIBBLE	298	KEYSTONE	515
BILLINGS	337	DUNCAN	491	KINGSTON	286
BIXBY	510	EAGLETOWN	306	KIOWA	414
BLANCHARD	296	EARLSBORO	433	KONAWA	468
BOLEY	345	EDMOND	356	KREBS	415
BOWLEGS	465	EMPIRE	492	LATTA	424
BOWRING	379	EUFAULA	319	LEEDEY	453
BOYNTON	326	FAIRLAND	391	LEONARD	516
BRAGGS	327	FAIRVIEW	284	LIBERTY	369
BRAY-DOYLE	488	FOREST GROVE	307	LIBERTY	481
BROKEN ARROW	511	FORT GIBSON	328	LIBERTY	517
BROKEN BOW	304	FORT SUPPLY	540	LOCUST GROVE	290
BRUSHY	477	FOYIL	459	LUKFATA	312
BURBANK (CLOSED)	380	FREDERICK	506	LUTHER	359
BURNS FLAT-DILL CITY	532	FREEDOM	538	MACOMB	435
BUTNER	466	FRINK-CHAMBERS	409	MADILL	287
BYARS	297	FRONTIER	338	MARBLE CITY	482
BYNG	423	GANS	479	MARIETTA	279
CANADIAN	407	GLENCOE	401	MARLOW	494
CANEY VALLEY	529	GLENPOOL	513	MASON	347
CANUTE	533	GLOVER	308	MAUD	436
CATOOSA	456	GOODWELL	496	McALESTER	416
CENTRAL	478	GORE	480	McCORD	382
CENTRAL HIGH	489	GRAHAM	346	McLISH	425
CHECOTAH	318	GRANDFIELD	507	McLOUD	437
CHELSEA	457	GRANDVIEW	493	MIAMI	392
CHEYENNE	451	GREENVILLE	278	MIDWAY	321
CHOCTAW/NICOMA PARK	352	GROVE	434	MILLWOOD	360
CHOUTEAU-MAZIE	289	GUTHRIE	276	MOFFETT	483
CIMARRON	283	GUYMON	497	MOORELAND	541
CLAREMORE	458	HAILEYVILLE	410	MORRIS	370
CLAYTON	438 446	HAMMON	452	MORRISON	339
CLAYTON	397	HANNA	320	MOYERS	339 447
CLE VELAIND	39/	HAININA	320	MOTERS	44/

District	Page	District	Page	District	Page
MULDROW	484	PUTNAM CITY	364	THACKERVILLE	280
MULHALL-ORLANDO	277	QUAPAW	394	TIPTON	508
MUSKOGEE	331	QUINTON	418	TOM	314
MWC/DEL CITY	361	RATTAN	449	TULSA	522
NASHOBA	448	REYDON	454	TURKEY FORD	395
NEW LIMA	469	RINGWOOD	285	TURNER	281
NEWCASTLE	299	RIPLEY	404	TUSKAHOMA	450
NORTH ROCK CREEK	438	ROFF	427	TWIN HILLS	374
NOWATA	341	ROLAND	485	TYRONE	503
OAK GROVE	402	RYAL	322	UNION	523
OAKDALE	362	S ROCK CREEK	440	VALLIANT	315
OKAY	525	SALINA	293	VANOSS	429
OKEMAH	348	SALLISAW	486	VARNUM	474
OKLAHOMA CITY	363	SAND SPRINGS	519	VELMA-ALMA	495
OKLAHOMA UNION	342	SASAKWA	471	VERDIGRIS	464
OKMULGEE	371	SAVANNA	419	VIAN	487
OKTAHA	332	SCHULTER	373	WAGONER	527
OOLOGAH-TALALA	462	SEMINOLE	472	WAINWRIGHT	334
OPTIMA	500	SENTINEL	535	WANETTE	443
OSAGE	291	SEQUOYAH	463	WARNER	335
OSAGE HILLS	383	SHARON-MUTUAL	542	WASHINGTON	301
OWASSO	518	SHAWNEE	441	WASHITA HEIGHTS	536
PADEN	349	SHIDLER	386	WATSON	316
PAWHUSKA	384	SKIATOOK	520	WAYNE	302
PAWNEE	399	SMITHVILLE	313	WAYNOKA	539
PERKINS-TRYON	403	SOUTH COFFEYVILLE	343	WEBBERS FALLS	336
PERRY	340	SPAVINAW	294	WELEETKA	350
PICHER-CARDIN	393	SPERRY	521	WESTERN HEIGHTS	365
PICKETT-CENTER	426	STIDHAM	323	WEWOKA	475
PITTSBURG	417	STILLWATER	405	WICKLIFFE	295
PLEASANT GROVE	439	STONEWALL	428	WILSON	375
PLEASANT GROVE	470	STRAIGHT	501	WOODLAND	387
PORTER CONSOLIDATED	526	STROTHER	473	WOODWARD	543
PORUM	333	SULPHUR	325	WRIGHT CITY	317
PRESTON	372	SWEETWATER	455	WYANDOTTE	396
PRUE	385	TANNEHILL	420	WYNONA	388
PRYOR	292	TECUMSEH	442	YALE	406
PURCELL	300	TEXHOMA	502	YARBROUGH	504


THE DISTRICT REPORT LAYOUT

The information presented in the "Profiles 2002 District Report" is divided into three major reporting categories: (1) <u>Community Characteristics</u>, (2) <u>District Educational Process</u>, and (3) <u>Student Performance</u>. Each of these categories represent a column of information on each school district's report (see diagram below).

The first column has two parts. The first offers general information that identifies the district and gives the information required to contact the Superintendent. The second part, labeled Community Characteristics provides a statistical sketch of the featured district's community. This information has been obtained primarily from the 2000 census and has been specifically tabulated on those persons who live within the school district boundaries. Included is information about the educational attainment of adults, average household income, and other socioeconomic indicators.

The <u>District Educational Process</u> section reflects the learning environment provided by the school district. This section includes information on the credentials of teachers, the number of administrators and other staff, information on the various academic programs offered, and high school curriculum offerings. Additionally, a table in this section reports the amount of money the district spent in each of the major financial reporting categories.

The <u>Student Performance</u> section of the report contains information on test scores for the Oklahoma Core Curriculum Tests, also known as the Criterion-Referenced Tests (CRT). Additional data is included to show how graduating seniors fared in higher education, as well as the percentage of students who participated in Career-Tech programs in conjunction with their high school course work.



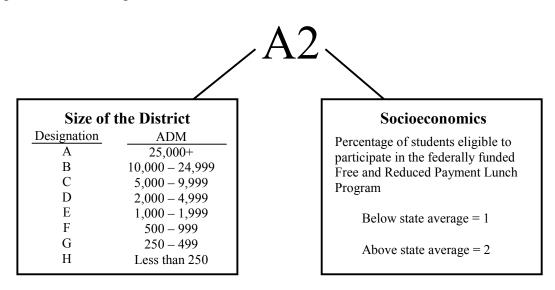


COMMUNITY GROUPING MODEL

The great diversity in Oklahoma communities, and the school districts that serve them, causes difficulty in contrasting district educational effectiveness. One way to make meaningful comparisons is to break the communities into "peer groups." In this way, the educational effectiveness of a school district serving its community can be compared to the educational effectiveness of districts serving similar communities.

Therefore, the Office of Accountability employs a "Community Grouping Model" that utilizes a district's Average Daily Membership (ADM) and the percentage of students that are eligible to participate in the federally funded Free and Reduced Payment Lunch Program. The Free and Reduced Payment Lunch Program is based on the income of the student's parents and serves as a good measure of poverty within a district. The larger the percentage of students eligible for the program, the more impoverished the district community.

The model breaks the state's 543 districts into "district communities" which are categorized with a letter designation of A through H based upon district ADM (see listing below) and a numeric designation of 1 or 2 based upon the percentage of students eligible to participate in the Free and Reduced Payment Lunch Program. District communities with eligibility percentages above the state average (higher poverty) are given the designation of 2 while the remaining districts are given the designation of 1. This combination of letters and numbers gives 16 community group designations, A1 through H2.



The "Profiles 2002 District Report," in most cases, reports an indicator for the featured district and gives two comparative statistics, Community Group Average and State Average. The Community Group Average is the average of all the districts in a given community group (districts serving similar communities). For a listing of districts within each group, see Appendix B "Index by Community Group."

EXPLANATION OF TERMS AND DATA

General Information

District Name

The name of the school district for which information is being presented.

County Name

The county in which the district resides, or the county in which the Superintendent's office resides if the district covers multiple counties.

Superintendent's Name, Address & Telephone Number

Information needed to contact the Superintendent of the featured district.

Community Characteristics [2000 census data except where noted]

Much of the information presented in this section is based on persons living within each school district's boundaries and was collected during the 2000 census. A few districts have been annexed or consolidated since the data was originally tabulated. The data for consolidated districts has been re-distributed to the districts receiving their students. For those districts that consolidated with multiple districts, the re-distribution of data was based on what percentage of the consolidating district's average daily membership (ADM) transferred to each of the receiving districts.

Community Group

See explanation on Page xvii.

Ethnic Makeup

Ethnic makeup of the district as determined through the district's 2001 Fall Enrollment count, based on all sites including alternative and special education centers. [State Department of Education (SDE)]

Average Property Valuation per Student

Total assessed value of property within the boundaries of the district in 2002 divided by the district average daily membership (ADM), or average enrollment, for 2002. These figures were supplied on February 24, 2003 and were current as of that date. [SDE]

Students Eligible for Free or Reduced Lunch

The number of students eligible for participation in the federally funded Free or Reduced Payment Lunch Program divided by the district ADM. [SDE]

District Population

The number of residents living within the boundaries of the district in April of 2000.

Poverty Rate

Persons living below the poverty level in 1999 as a percentage of all persons for whom poverty status could be determined.

Unemployment Rate

The ratio of unemployed persons to total persons in the civilian labor force expressed as a percentage. Civilian labor force consists of all persons age 16 and older that are employed, or wish to be employed.

Single-Parent Families

The percentage of family households with children headed by a single parent, plus non-family households with children, expressed as a percentage of all households with children as of April 2000.

Average Household Income

The average income of households within the district. The figures are based on wages earned by all working members of the household in 1999.

Highest Educational Level for Adults

The percentage of the population age 25 and older having attained various levels of education as of April 2000.

1st-3rd Graders in need of Reading Remediation

This represents the percentage of 1st through 3rd grade students who have been assessed as not reading at grade level during the 2001-02 school year. The information was reported in the "Reading Sufficiency Act Report" published by the State Department of Education. Districts administered approved reading assessment instruments and reported the results to the State Department of Education by site and grade. The rate was calculated by taking the number of students not reading at grade level in 1st through 3rd grades and dividing it by 1st through 3rd grade fall enrollment. [SDE]

Parents attending at least One Parent-Teacher Conference

The principals' estimation of what percentage of the school's 2001-02 students had at least one parent or guardian attend a minimum of one parent-teacher conference. Schools not responding to the Office of Accountability survey were not included in this calculation. [O of A]

Average Number of Days Absent per Student

The average daily attendance divided by the average daily membership, subtracted from 1, with result being multiplied by 175 school days. [SDE]

Mobility Rate (Incoming Students)

The number of incoming students divided by the sum of total enrollment plus incoming students minus outgoing students. [SDE]

Suspensions of 10 Days or Less

Principals were surveyed about the number of suspensions at their school during the 2001-02 school year with a duration of 10 days or less. This number was then aggregated to the district-level and expressed as a ratio of district enrollment (2001 Fall Enrollment excluding non-graded students). Schools not responding to the Office of Accountability survey were not included in this calculation. [O of A]

Suspensions of More than 10 Days

Principals were surveyed about the number of suspensions at their school during the 2001-02 school year with a duration of more than 10 days. This number was then aggregated to the district-level and expressed as a ratio of district enrollment (2001 Fall Enrollment excluding nongraded students). Schools not responding to the Office of Accountability survey were not included in this calculation. [O of A]

Juveniles Charged

The juvenile statistics are based on criminal offenses only. This number refers to those juveniles charged with an offense in school year 2001-02, who reported that they attended one of the schools in the district, expressed as a ratio of district enrollment (2001 Fall Enrollment excluding non-graded students). For the purposes of generating statewide averages, schools with no information reported were assumed to have no juveniles charged with an offense in 2001-02. On the District Report these districts were listed as "None Reported." Alternative and special education centers are not included in the tabulation of data. [Office of Juvenile Affairs (OJA)]

Offenses per Juvenile Charged

The juvenile statistics are based on criminal offenses only. The average number of offenses committed by each of the charged juveniles who reported that they attended one of the schools in the district during 2001-02. Excludes alternative and special education centers. [OJA]

The Number of Those Charged Who were Alleged Gang Members

The number of juvenile offenders in 2001-02 who reported that they attended one of the schools in the district and were deemed to have gang affiliation. Excludes alternative and special education centers. [OJA]

Symbol Key

A key identifying all of the symbols or abbreviations used in the report. They are:

ADM = Average Daily Membership (average enrollment)

FTE = Full-Time Equivalent

NA = Not Applicable

** = Data protected by privacy laws

FTR = School/District Failed to Respond to Office of Accountability Survey with usable data

DNA = Data Not Available from Providing Agency

RM = Revised Methodology

District Educational Process [State Department of Education (2001-02) except where noted]

All of the statistics in this section are based on the 1,801 schools included in the "Profiles 2002" report series unless otherwise noted. Alternative and special education centers are excluded because of their specialized missions.

Grade Organization, Area, and Enrollment

The grades offered by the district and the number of school sites open during the 2001-02 school year. The area of the district in square miles and student density expressed in students per square mile is also displayed in this section.

2000/2001 Average Daily Membership (ADM)

The average number of students on the school roster throughout the 2000-2001 school year. Also referred to as average enrollment. ADM is not reported at the site-level, therefore, alternative and special education centers cannot be isolated for removal from the count. ADM includes all sites.

2001/2002 Average Daily Membership (ADM)

The average number of students on the school roster throughout the 2001-2002 school year. Also referred to as average enrollment. ADM is not reported at the site level, therefore, alternative and special education centers cannot be isolated for removal from the count. ADM includes all sites.

Change in ADM from 00/01 to 01/02

The numeric and percentage change in average daily membership between the 2000-01 school year and the 2001-02 school year.

Students in Gifted and Talented

The number of students identified as Gifted and Talented divided by the district ADM.

Students in Special Education

The number of students in Special Education Programs divided by the district ADM.

Regular Classroom Teachers

Regular Classroom Teachers are counted based on the percentage of the day they spend in the classroom and their contract length. In order to account for part-time positions, teachers are counted in full time equivalents (FTEs). Teaching principals were assumed to contribute half of their time to classroom teaching (counted as 0.5 teacher FTE). This count excludes the time teachers spend teaching at alternative and special education centers.

Students per Regular Classroom Teacher

District ADM (excluding non-graded students) divided by total Regular Classroom Teacher FTEs for the district.

Average Salary (w/ Fringe) of Regular Classroom Teachers

Teacher salaries are allocated to school sites based on the percentage of time spent at each school site (the majority of teachers in the state spend 100% of their time at one school site). The total

of all salaries paid to regular classroom teachers in the district are then divided by total regular classroom teacher FTEs in the district to obtain the average salary per regular classroom teacher FTE. These figures include fringe benefits, but exclude extra duty pay.

Regular Classroom Teachers with Advanced Degree(s)

The percentage of regular classroom teachers in the district with a college degree beyond a bachelors degree. This calculation is weighted by teacher FTE.

Average Years of Experience for Regular Classroom Teachers

The district average is determined by weighting the average years of experience by the FTE for each regular classroom teacher in the district.

Special Education Teachers

Special Education teachers are counted based on the percentage of the day they spend in the classroom and their contract length. In order to account for part-time positions, teachers are counted in full time equivalents (FTEs). This count excludes the time Special Education teachers spend teaching at alternative and special education centers.

Other Professional Staff

Number of non-classroom certified staff (FTE). Includes Curriculum Consultant, Instructional Specialist, Counselor, Librarian, Nurse, Psychologist, Psychometrist, Occupational Therapist, Physical Therapist and persons identified as site-based Supervisors, Consultants, Directors. (Also see School and District Administrators below).

Teacher Assistants

Number of non-certified support staff (FTE) classified as Teaching Assistants. Teaching Assistant FTE's are calculated based on 1,440 classroom hours per year (8 hours X 180 school days).

School and District Administrators

Number of Superintendents, Assistant Superintendents, non-teaching Principals, non-teaching Assistant Principals and persons identified as district-wide Supervisors, Consultants or Directors (FTE). Teaching Principals and teaching Assistant Principals were designated as contributing 0.5 FTE toward administration.

Average Salary of Administrators

Total salary of administrators (school and district) divided by the total number of administrator FTEs (school and district). These figures include fringe benefits, but exclude extra duty pay.

Teachers per Administrator

Teacher FTE (regular classroom and special education) for the district divided by the Administrator FTE for the district.

District Revenue (ALL FUNDS)

There are many different "Funds" in which a school district may deposit revenue and from which it may make expenditures. "Profiles 2002" reports revenues and expenditures using "ALL

FUNDS." The three basic sources of school district revenue in the state of Oklahoma are: Local & County, State, and Federal. (See Appendix C in this report and the "Profiles 2002 State Report" for a further description of district finances).

District Expenditures (ALL FUNDS)

There are many different "Funds" in which a school district may deposit revenue and from which it may make expenditures. "Profiles 2002" reports revenues and expenditures using "ALL FUNDS." ALL FUNDS excludes two fund categories: Bond Fund and Trust & Agency Fund. Also, note that Debt Service, which is the major component of the Sinking Fund, has been accounted for separately to not adversely affect expenditure percentages in other areas. The expenditures are reported two ways. First, expenditures in each category are reported as a percentage of the total expenditures and second as the actual dollars spent per ADM (See Appendix C in this report and the "Profiles 2002 State Report" for a further description of district finances).

Average 2001-02 HS Curriculum

Oklahoma high schools must offer a minimum of 34 units per year including: 4 units of language arts, 4 units of science, 4 units of math, 4 units of social studies, 2 units of fine arts, 2 units of languages, and 14 units of other electives. This curriculum table looks at only 20 of the 34 units. These 20 units are in the six core areas noted above. A more detailed explanation of course offerings can be found in the "Profiles 2002 State Report." This information is based on those high school sites covered in the "Profiles 2002" report series, which offer 10th grade, and above. For districts with junior high schools, the 9^{th} grade course offerings of each junior high were added to the course offerings for each high school in the district. For districts with multiple high school sites, the number posted reflects the average number of courses offered in each subject area. However, for districts with $9^{th} - 10^{th}$ grade centers and $11^{th} - 12^{th}$ grade centers, the course offerings were summed at the district level.

Student Performance

All of the statistics in this section are based on the 1,801 schools included in the "Profiles 2002" report series unless otherwise noted. Alternative and special education centers are excluded because of their specialized missions.

Percent Tested as "Traditional"

The number of students tested as "Traditional" students expressed as a percentage of all students tested by level of test (grade). "Traditional" students equate to regular classroom rank and file students. This figure is posted for each of the state mandated tests. [SDE]

The Stanford 9 Achievement Test

The Stanford 9 is a Norm-Referenced Test (NRT) and the scores shown are National Percentile Ranks (NPRs). A portion of the 3rd grade Stanford 9 was administered for the 2001-02 school year. Only two core subjects (Reading, and Math) were tested. The scores posted in "Profiles 2002" include only the results of "Traditional" students. [SDE]

Oklahoma Core Curriculum Tests

Results are graphed for the 5th and 8th grade Oklahoma Core Curriculum tests, also referred to as the Criterion-Referenced Tests (CRT). Results are shown as the percentage of students scoring at, or above, the "Satisfactory" level set by the State Board of Education. The scores posted in "Profiles 2002" include only the results of "Traditional" students. [SDE]

High School End-of-Instruction Tests

The High School End-of-Instruction (EOI) tests are administered to students as they complete English II, US History, Biology I and Algebra I. The tests assess how well each student has mastered the course content as outlined in the Priority Academic Student Skills (PASS) curriculum. Results are shown as the percentage of students scoring at, or above, the "Satisfactory" level set by the State Board of Education. The High School EOI tests were administered for the first time during the 2000-01 school year. The EOI subject areas are being phased in, so only English II and US History results were available for the 2001-02 school year. The scores posted in "Profiles 2002" include only the results of "Traditional" students. [SDE]

Dropout Rate

The Oklahoma dropout rate is calculated on 9th through 12th graders that are under the age of 19. Rates are calculated by dividing the number of dropouts at a site/district during the school year by 9th through 12th grade fall enrollment for that site/district. In previous Profiles reports the reporting cycle started in September and only 3 quarters were reported. Starting with Profiles 2002, the reporting cycle will run from October through September and all four quarters will be reported. [SDE]

Graduation Rate

This rate is computed by dividing the number of 2001-02 graduates in a district by the 9th grade ADM four years earlier (1998-99). Because Oklahoma does not have a statewide student information system that would facilitate studies of student migration, the graduation rate could be understated or overstated for any given school district. This fact should be considered in an

evaluation of district performance in reference to this indicator. This number is required to be reported under current state law. [SDE]

Average GPA of HS Seniors

Principals at each high school in the state were requested to report the average Grade Point Average (GPA) for their senior class. All comparative numbers (averages) are based solely on information submitted by high schools responding to the Office of Accountability survey. A weighted average based on 2001-02 12th graders was used for all comparative averages and for districts with multiple high school sites. Schools not responding to the survey were not included in this calculation. [O of A]

Career-Tech Occupationally-Specific Program Participation Rate

This refers to the percent of the senior class that had ever enrolled in an occupationally-specific Career-Tech program during their high school career. The classes were followed for a four-year period. This number is the senior class Career-Tech enrollments divided by total members of the senior class. The Career-Tech performance measures are a three-year average based on the graduating classes of 1999 through 2001. This information is based on those high school sites covered in the "Profiles 2002" reports, which offer 12th grade. A more detailed explanation of the methodology used can be obtained from the Office of Accountability. [Department of Career and Technology Education (Career-Tech)]

Career-Tech Occupationally-Specific Program Completion Rate

This rate is based on Occupationally-Specific Program (OSP) completers as a percentage of OSP enrollments. Completers are students who have completed one or more of the competencies required for the program. The Career-Tech performance measures are a three-year average based on the graduating classes of 1999 through 2001. The classes were followed for a four-year period. This information is based on those high school sites covered in the "Profiles 2002" reports, which offer 12th grade. A more detailed explanation of the methodology used can be obtained from the Office of Accountability. [Career-Tech]

ACT Participation Rate

Members of the Graduating Class of 2002 that have participated in the American College Testing (ACT) program divided by 2001-02 high school graduates. [Oklahoma State Regents for Higher Education (OSRHE)]

Average ACT Score

The average ACT score of all 2001-02 high school graduates in the district having taken the ACT any time during their high school career. The ACT is scored on a scale of 1 to 36. A weighted average based on the number of students who took the ACT was used for districts with multiple high school sites. [OSRHE]

High School Graduates Completing Regents' College-Bound Curriculum

Principals were asked to report the number of 2001-02 high school graduates having completed the 15 units required for admission to Oklahoma public colleges and universities. This number was then divided by the district's 2001-02 graduates. Schools not responding to the Office of Accountability survey were not included in the calculation. [O of A]

Out-of-State College-Going Rate

Principals were asked to report the number of 2001-02 high school graduates who were planning to attend out-of-state colleges. This number was then divided by the district's 2001-02 graduates. Schools not responding to the Office of Accountability survey were not included in this calculation. [O of A]

Oklahoma College-Going Rate

The average number of graduates from the district attending an Oklahoma public college or university during the last three years. The rate used is referred to as the "Linear Rate" because it only includes those students who went directly from high school to college. A three-year running average is used in order to most accurately represent the college-going trends of students from smaller districts. Students included in this calculation were freshmen in the fall of 1999, 2000, or 2001. [OSRHE]

Oklahoma College Freshmen taking at least one remedial course in Math, English, Science, or Reading

The percentage of Oklahoma public college freshmen from each district who, during their freshman year, were required to take at least one remedial course in Math, English, Science, or Reading, before beginning college-level coursework in these areas. This calculation is also a three-year running average. Students included in this calculation were freshmen in the fall of 1999, 2000, or 2001. [OSRHE]

Oklahoma College Freshmen with GPA of 2.0 or Above

The percentage of Oklahoma public college freshmen from each district who achieved a GPA of 2.0 or greater during their first semester in college. This calculation is also a three-year running average. Students included in this calculation were freshmen in the fall of 1999, 2000, or 2001. [OSRHE]

Oklahoma College Completion Rate

The college completion rate was calculated on students who enrolled for the fall semester after their graduation from high school and who were degree-seeking at that time. These students were then given three years to complete an associate's degree and six years to complete a bachelor's degree. The rate is based on a three-year running average, which means that some of the students involved in the study may have graduated from an Oklahoma high school as much as nine years ago. This calculation is based on students who were freshmen in the fall of 1993, 1994, or 1995. Because some high schools may have closed since this time, the rate includes only those students who graduated from a high school that was still open during the 2001-02 school year. [OSRHE]

APPENDIX A

ADAIR BELL	County	District	Community Group	Page Number
CAVE SPRINGS	ADAIR	BELL	H2	1
DAHLONEGAH H2 3 GREASY H2 4 4 MARYETTA F2 5 5 PEAVINE G2 6 6 ROCKY MOUNTAIN H2 7 8 8 STILWELL E2 9 WATTS G2 10 WESTVILLE F2 11 ZION G2 12 ZION G2 13 ZION G2 12 ZION G2 15 ZION G2 15 ZION G2 15 ZION G2 17 ZION G2 TIONE G2 TIONE G2 TIONE G2 TIONE G2 TIONE G2 TIONE G3 TIONE G3 TIONE G4 ZIONE G5 ZIONE G6 ZIONE G5 ZIONE G6 ZIONE G6 ZIONE G6 ZIONE G7		CAVE SPRINGS	G2	
GREASY		DAHLONEGAH	H2	
PEAVINE G2 6 ROCKY MOUNTAIN H2 7 7 8 8 1 1 1 1 1 1 1 1				
PEAVINE G2 6 ROCKY MOUNTAIN H2 7 7 8 8 1 1 1 1 1 1 1 1		MARYETTA	F2	5
ROCKY MOUNTAIN		PEAVINE	G2	6
STIL WELL		ROCKY MOUNTAIN	H2	7
WATTS G2 10		SKELLY	H2	8
WESTVILLE		STILWELL	E2	9
ALFALFA BURLINGTON		WATTS	G2	10
ALFALFA BURLINGTON CHEROKEE GI 14 TIMBERLAKE GC ATOKA ATOKA ATOKA ATOKA ATOKA BEARIS H2 18 HARMONY H2 19 LANE H2 20 STRINGTOWN H2 21 TUSHKA H2 21 TUSHKA H2 21 BEAVER BALKO H1 23 BEAVER BALKO H1 23 BEAVER GI 24 FORGAN H2 25 TURPIN GI 26 BECKHAM CARTER (CLOSED) ELK CITY DI 28 ERICK H2 29 MERRITT FI 30 SAYRE F2 31 BLAINE CANTON GC GEARY GC GC 33 OKEENE BENNINGTON H2 37 CADDO GC ACHERA F2 39 COLBERT DURANT CADDO GC ALERA F2 39 COLBERT DURANT DURANT DC ADDO ANADARKO BINGER-ONEY BOONE-APACHE F2 45 BOONE-APACHE F2 46 CARNEGIE F2 47		WESTVILLE		11
CHEROKEE G1				
ATOKA ATOKA F2 16 ATOKA F2 16 CANEY G2 17 FARRIS H2 18 HARMONY H2 19 LANE H2 20 STRINGTOWN H2 21 TUSHKA G2 22 BEAVER BALKO H1 23 BEAVER G1 24 FORGAN H2 25 TURPIN G1 26 ELK CITY D1 28 ERICK H2 29 BECKHAM CARTER (CLOSED) H2 27 ELK CITY D1 28 ERICK H2 29 MERRITT F1 30 SAYRE F2 31 BLAINE CANTON G2 32 BEAVER G1 34 WATONGA F2 35 BRYAN ACHILLE G2 33 BENINGTON H2 37 CADDO G2 38 CALERA F2 39 CALERA F2 39 CALERA F2 39 CADDO F2 41 ROCK CREEK G2 43 CADDO F2 44 BINGER-ONEY G2 43 SILO F2 43 CADDO F2 44 BINGER-ONEY G2 44 BINGER-ONEY G2 45 BOONE-APACHE F2 46 BOONE-APACHE F2 46 CARNEGIE F2 46	ALFALFA			
ATOKA ATOKA CANEY G2 17 FARRIS H2 HARMONY H2 LANE STRINGTOWN TUSHKA BEAVER BEAVER BEAVER BEAVER BECKHAM CARTER (CLOSED) TURPIN CARTER (CLOSED) BEIK CITY ELK CITY ELK CITY BEIK CANTON G2 29 MERRITT F1 30 SAYRE F2 G1 ACHILLE GEARY G2 G2 32 BERYAN ACHILLE BERYAN ACHILLE CADDO ANADARKO DURANT DURANT DURANT CADDO ANADARKO BINGER-ONEY BINGER-ONEY BINGER-ONEY G2 ATOM CARDOL ARTOR G2 ACADDO G2 G3 G4 G4 G5 G6 G7 G7 G8 G8 G9 G9 G9 G9 G9 G9 G9 G9				
CANEY G2 17 FARRIS H2 18 HARMONY H2 19 LANE H2 20 STRINGTOWN H2 21 TUSHKA G2 22 22 EACHORD H1 23 EACHORD EAC				
FARRIS	ATOKA			
HARMONY				
LANE H2 20 STRINGTOWN H2 21 TUSHKA G2 22 BEAVER BALKO H1 23 BEAVER BEAVER G1 24 FORGAN H2 25 TURPIN G1 26 BECKHAM CARTER (CLOSED) H2 27 ELK CITY D1 28 ERICK H2 29 MERRITT F1 30 SAYRE F2 31 BLAINE CANTON G2 32 GEARY G2 33 OKEENE G1 34 WATONGA F2 35 BRYAN ACHILLE G2 36 BENNINGTON H2 37 CADDO G2 38 CADDO G2 38 CALERA F2 39 COLBERT F2 40 DURANT D2 41 ROCK CREEK G2 42 SILO F2 43 CADDO F2 43 CADDO F2 43 CADDO F2 43 CADDO F2 44 BINGER-ONEY G2 45 BOONE-APACHE F2 46 CARNEGIE F2 46 CARNEGIE F2 47				
STRINGTOWN				
TUSHKA G2 22				
BEAVER BALKO H1 23 BEAVER G1 24 FORGAN H2 25 TURPIN G1 26 BECKHAM CARTER (CLOSED) H2 27 ELK CITY D1 28 ERICK H2 29 MERRITT F1 30 SAYRE F2 31 BLAINE CANTON G2 32 GEARY G2 32 OKEENE G1 34 WATONGA F2 35 BRYAN ACHILLE G2 36 BENNINGTON H2 37 CADDO G2 38 CALERA F2 39 COLBERT F2 40 DURANT D2 41 ROCK CREEK G2 42 SILO F2 43 CADDO D2 44 BINGER-ONEY G2 45 <t< td=""><td></td><td></td><td></td><td></td></t<>				
BEAVER FORGAN H2 25 FORGAN H2 25 TURPIN G1 26 BECKHAM CARTER (CLOSED) H2 27 ELK CITY D1 28 ERICK H2 29 MERRITT F1 30 SAYRE F2 31 BLAINE CANTON G2 32 GEARY G2 33 OKEENE G1 34 WATONGA F2 35 BRYAN ACHILLE G2 36 BENNINGTON H2 37 CADDO G2 38 CALERA F2 39 CALERA F2 40 DURANT D2 41 ROCK CREEK G2 42 SILO F2 43 CADDO F2 43 CADDO F2 43 CADDO F2 43 CADDO F2 44 BINGER-ONEY G2 45 BOONE-APACHE F2 46 CARNEGIE F2 47	DE AVED			
FORGAN H2 25 TURPIN G1 26 BECKHAM CARTER (CLOSED) H2 27 ELK CITY D1 28 ERICK H2 29 MERRITT F1 30 SAYRE F2 31 BLAINE CANTON G2 32 GEARY G2 33 OKEENE G1 34 WATONGA F2 35 BRYAN ACHILLE G2 36 BENNINGTON H2 37 CADDO G2 38 CALERA F2 39 CALERA F2 39 COLBERT F2 40 DURANT D2 41 ROCK CREEK G2 42 SILO F2 43 CADDO ANADARKO D2 44 BINGER-ONEY G2 45 BOONE-APACHE F2 46 CARNEGIE F2 47	BEAVER			
TURPIN G1 26				
BECKHAM CARTER (CLOSED) H2 27 ELK CITY D1 28 ERICK H2 29 MERRITT F1 30 SAYRE F2 31 BLAINE CANTON G2 32 GEARY G2 33 OKEENE G1 34 WATONGA F2 35 BRYAN ACHILLE G2 36 BENNINGTON H2 37 CADDO G2 38 CALERA F2 39 COLBERT F2 40 DURANT D2 41 ROCK CREEK G2 42 SILO F2 43 CADDO ANADARKO D2 44 BINGER-ONEY G2 45 BOONE-APACHE F2 46 CARNEGIE F2 47				
ELK CITY D1 28 ERICK H2 29 MERRITT F1 30 SAYRE F2 31 BLAINE CANTON G2 32 GEARY G2 33 OKEENE G1 34 WATONGA F2 35 BRYAN ACHILLE G2 36 BENNINGTON H2 37 CADDO G2 38 CALERA F2 39 CALERA F2 39 COLBERT F2 40 DURANT D2 41 ROCK CREEK G2 42 SILO F2 43 CADDO ANADARKO D2 44 BINGER-ONEY G2 45 BOONE-APACHE F2 46 CARNEGIE F2 47	DECKLIAM			
ERICK H2 29 MERRITT F1 30 SAYRE F2 31 BLAINE CANTON G2 32 GEARY G2 33 OKEENE G1 34 WATONGA F2 35 BRYAN ACHILLE G2 36 BENNINGTON H2 37 CADDO G2 38 CALERA F2 39 COLBERT F2 40 DURANT D2 41 ROCK CREEK G2 42 SILO F2 43 CADDO ANADARKO D2 44 BOONE-APACHE F2 46 CARNEGIE F2 46	BECKHAM			
MERRITT F1 30 SAYRE F2 31 BLAINE CANTON G2 32 GEARY G2 33 OKEENE G1 34 WATONGA F2 35 BRYAN ACHILLE G2 36 BENNINGTON H2 37 CADDO G2 38 CALERA F2 39 COLBERT F2 40 DURANT D2 41 ROCK CREEK G2 42 SILO F2 43 CADDO ANADARKO D2 44 BINGER-ONEY G2 45 BOONE-APACHE F2 46 CARNEGIE F2 47				
SAYRE F2 31				
BLAINE CANTON G2 32 GEARY G2 33 OKEENE G1 34 WATONGA F2 35 BRYAN ACHILLE G2 36 BENNINGTON H2 37 CADDO G2 38 CALERA F2 39 COLBERT F2 40 DURANT D2 41 ROCK CREEK G2 42 SILO F2 43 CADDO ANADARKO D2 44 BINGER-ONEY G2 45 BOONE-APACHE F2 46 CARNEGIE F2 47				
GEARY OKEENE OKEENE GI 33 OKEENE WATONGA F2 35 BRYAN ACHILLE G2 36 BENNINGTON H2 37 CADDO G2 38 CALERA F2 39 COLBERT F2 40 DURANT DURANT DDURANT ROCK CREEK G2 SILO F2 SILO ANADARKO BINGER-ONEY BOONE-APACHE CARNEGIE F2 46 CARNEGIE	DI AINE			
OKEENE G1 34 WATONGA F2 35 BRYAN ACHILLE G2 36 BENNINGTON H2 37 CADDO G2 38 CALERA F2 39 COLBERT F2 40 DURANT D2 41 ROCK CREEK G2 42 SILO F2 43 CADDO ANADARKO D2 44 BINGER-ONEY G2 45 BOONE-APACHE F2 46 CARNEGIE F2 47	BLAINE			
BRYAN ACHILLE G2 35 BENNINGTON H2 37 CADDO G2 38 CALERA F2 39 COLBERT F2 40 DURANT D2 41 ROCK CREEK G2 42 SILO F2 43 CADDO ANADARKO D2 44 BINGER-ONEY G2 45 BOONE-APACHE F2 46 CARNEGIE F2 47				
BRYAN ACHILLE G2 36 BENNINGTON H2 37 CADDO G2 38 CALERA F2 39 COLBERT F2 40 DURANT D2 41 ROCK CREEK G2 42 SILO F2 43 CADDO ANADARKO D2 44 BINGER-ONEY G2 45 BOONE-APACHE F2 46 CARNEGIE F2 47				
BENNINGTON	BRYAN			
CADDO G2 38 CALERA F2 39 COLBERT F2 40 DURANT D2 41 ROCK CREEK G2 42 SILO F2 43 CADDO ANADARKO D2 44 BINGER-ONEY G2 45 BOONE-APACHE F2 46 CARNEGIE F2 47	BRITH			
CALERA F2 39 COLBERT F2 40 DURANT D2 41 ROCK CREEK G2 42 SILO F2 43 CADDO ANADARKO D2 44 BINGER-ONEY G2 45 BOONE-APACHE F2 46 CARNEGIE F2 47				
COLBERT F2 40 DURANT D2 41 ROCK CREEK G2 42 SILO F2 43 CADDO ANADARKO D2 44 BINGER-ONEY G2 45 BOONE-APACHE F2 46 CARNEGIE F2 47				
DURANT ROCK CREEK G2 42 SILO F2 43 CADDO ANADARKO D2 44 BINGER-ONEY G2 45 BOONE-APACHE CARNEGIE F2 46				
ROCK CREEK G2 42 SILO F2 43 CADDO ANADARKO D2 44 BINGER-ONEY G2 45 BOONE-APACHE F2 46 CARNEGIE F2 47				
SILO F2 43 CADDO ANADARKO D2 44 BINGER-ONEY G2 45 BOONE-APACHE F2 46 CARNEGIE F2 47				
CADDO ANADARKO D2 44 BINGER-ONEY G2 45 BOONE-APACHE F2 46 CARNEGIE F2 47				
BINGER-ONEY G2 45 BOONE-APACHE F2 46 CARNEGIE F2 47	CADDO			
BOONE-APACHE F2 46 CARNEGIE F2 47				
CARNEGIE F2 47				
		CEMENT	H2	48

County	District	Community Group	Page Number
CADDO (continued)	CYRIL	G2	49
,	FORT COBB-BROXTON	G2	50
	GRACEMONT	H2	51
	HINTON	F2	52
	HYDRO-EAKLY	G2	53
	LOOKEBA SICKLES	H2	54
CANADIAN	BANNER	H1	55
	CALUMET	G2	56
	DARLINGTON	H2	57
	EL RENO	D2	58
	MAPLE	H1	59
	MUSTANG	C1	60
	PIEDMONT	E1	61
	RIVERSIDE	H2	62
	UNION CITY	G1	63
	YUKON	C1	64
CARTER	ARDMORE	D2	65
	DICKSON	E2	66
	FOX	G2	67
	HEALDTON	F1	68
	LONE GROVE	E1	69
	PLAINVIEW	E1	70
	SPRINGER	H2	71
	WILSON	F2	72
	ZANEIS	H2	73
CHEROKEE	BRIGGS	F2	74
	GRAND VIEW	G2	75
	HULBERT	F2	76
	KEYS	F2	77
	LOST CITY	H2	78
	LOWREY	H2	79
	NORWOOD	H2	80
	PEGGS	H2	81
	SHADY GROVE	H2	82
	TAHLEQUAH	D2	83
	TENKILLER	G2	84
	WOODALL	G2	85
CHOCTAW	BOSWELL	G2	86
	FORT TOWSON	G2	87
	GOODLAND	H2	88
	GRANT	H2	89
	HUGO	E2	90
	SOPER	H2	91
an	SWINK	H2	92
CIMARRON	BOISE CITY	G2	93
	FELT	H2	94
	KEYES	H2	95
	PLAINVIEW	H2	96

County	District	Community Group	Page Number
CLEVELAND	LEXINGTON	E1	97
CEE (EEI II (E	LITTLE AXE	E2	98
	MOORE	B1	99
	NOBLE	D1	100
	NORMAN	B1	101
	ROBIN HILL	H1	102
COAL	COALGATE	F2	103
	COTTONWOOD	H2	104
	OLNEY	H2	105
	TUPELO	H2	106
COMANCHE	BISHOP	G2	107
	CACHE	E1	108
	CHATTANOOGA	G2	109
	ELGIN	E1	110
	FLETCHER	G1	111
	FLOWER MOUND	H1	112
	GERONIMO	G2	113
	INDIAHOMA	H2	114
	LAWTON	B2	115
	STERLING	G1	116
COTTON	BIG PASTURE	H2	117
	TEMPLE	G2	118
	WALTERS	F1	119
CRAIG	BLUEJACKET	H2	120
	KETCHUM	F2	121
	VINITA	E2	122
	WELCH	G1	123
CDEEK	WHITE OAK	H2	124
CREEK	ALLEN-BOWDEN	G2 E2	125
	BRISTOW	G2	126
	DEPEW DRUMRIGHT	F2	127 128
	GYPSY	H2	128
	KELLYVILLE	E2	130
	KIEFER	G1	130
	LONE STAR	F1	131
	MANNFORD	E1	133
	MILFAY	H2	134
	MOUNDS	F1	135
	OILTON	G2	136
	OLIVE	G2	137
	PRETTY WATER	G1	138
	SAPULPA	D1	139
CUSTER	ARAPAHO	G1	140
	BUTLER	H1	141
	CLINTON	E2	142
	THOMAS-FAY-CUSTER	F2	143
	WEATHERFORD	E1	144

County	District	Community Group	Page Number
DELAWARE	CLEORA	H2	145
DELAWARE	COLCORD	F2	145
	GROVE	D2	140
	JAY	E2	147
	KANSAS	F2	148
	KENWOOD	H2	150
	LEACH	H2	150
	MOSELEY	G2	151
	OAKS-MISSION	G2 G2	153
DEWEY	SEILING	G2 G2	153
DEWEI	TALOGA	H2	155
	VICI	G1	156
ELLIS	ARNETT	H2	157
LLLIS	FARGO	H2	158
	GAGE	H2	159
	SHATTUCK	H1	160
GARFIELD	CHISHOLM	F1	161
Grad ILLD	COVINGTON-DOUGLAS	G2	162
	DRUMMOND	G2 G1	163
	ENID	C1	164
	GARBER	G2	165
	KREMLIN-HILLSDALE	H1	166
	PIONEER-PLEASANT VALE	F1	167
	WAUKOMIS	G1	168
GARVIN	ELMORE CITY-PERNELL	G1	169
Grictin	LINDSAY	E1	170
	MAYSVILLE	G2	171
	PAOLI	G2	172
	PAULS VALLEY	E2	173
	STRATFORD	F2	174
	WHITEBEAD	G2	175
	WYNNEWOOD	F2	176
GRADY	ALEX	G2	177
014.15.1	AMBER-POCASSET	G1	178
	BRIDGE CREEK	E1	179
	CHICKASHA	D1	180
	FRIEND	H1	181
	MIDDLEBERG	H1	182
	MINCO	F1	183
	NINNEKAH	G2	184
	PIONEER	G1	185
	RUSH SPRINGS	F2	186
	TUTTLE	E1	187
	VERDEN	G2	188
GRANT	DEER CREEK-LAMONT	H2	189
	MEDFORD	G1	190
	POND CREEK-HUNTER	G1	191
	WAKITA	H2	192

County	District	Community Group	Page Number
GREER	GRANITE	G1	193
	MANGUM	F2	194
HARMON	HOLLIS	F2	195
HARPER	BUFFALO	G1	196
	LAVERNE	G1	197
HASKELL	KEOTA	G2	198
	KINTA	H2	199
	McCURTAIN	G2	200
	STIGLER	E2	201
	WHITEFIELD	H2	202
HUGHES	CALVIN	H2	203
	DUSTIN	H2	204
	HOLDENVILLE	E2	205
	MOSS	H2	206
	STUART	H2	207
	WETUMKA	G2	208
JACKSON	ALTUS	D1	209
	BLAIR	G1	210
	DUKE	H2	211
	ELDORADO	H2	212
	NAVAJO	G1	213
	OLUSTEE	H2	214
JEFFERSON	RINGLING	G2	215
	RYAN	G2	216
	TERRAL	H2	217
IOIDIGTON	WAURIKA	G2	218
JOHNSTON	COLEMAN	H2	219
	MANNSVILLE	H2	220
	MILBURN	H2	221
	MILL CREEK	H2	222
	RAVIA	H2	223
	TISHOMINGO	F2	224
VAV	WAPANUCKA	H2	225
KAY	BLACKWELL	E2	226
	BRAMAN KAW CITY	H2 H2	227 228
	KILDARE	н2 H1	228
	NEWKIRK	F1	230
	PECKHAM	H2	230
	PONCA CITY	C2	231
	TONKAWA	F2	233
KINGFISHER	CASHION	G1	234
KINGI ISHLK	DOVER	H2	235
	HENNESSEY	F2	236
	KINGFISHER	E2	237
	LOMEGA	H2	238
	OKARCHE	G1	239
KIOWA	HOBART	F2	240
1110 1111	1102.1101	1 4	210

County	District	Community Group	Page Number
KIOWA (continued)	LONE WOLF	H2	241
,	MOUNTAIN VIEW-GOTEBO	G2	242
	SNYDER	F2	243
LATIMER	BUFFALO VALLEY	H2	244
	PANOLA	G2	245
	RED OAK	H2	246
	WILBURTON	E2	247
LE FLORE	ARKOMA	G2	248
	BOKOSHE	G2	249
	CAMERON	G2	250
	FANSHAWE	H2	251
	HEAVENER	F2	252
	HODGEN	G2	253
	HOWE	G2	254
	LE FLORE	H2	255
	MONROE	H2	256
	PANAMA	F2	257
	POCOLA	F2	258
	POTEAU	E2	259
	SHADY POINT	H2	260
	SPIRO	E2	261
	TALIHINA	F2	262
	WHITESBORO	H2	263
	WISTER	F2	264
LINCOLN	AGRA	G2	265
	CARNEY	H2	266
	CHANDLER	E1	267
	DAVENPORT	G2	268
	MEEKER	F1	269
	PRAGUE	F1	270
	STROUD	F1	271
	WELLSTON WHITE BOOK	F2	272
	WHITE ROCK	H2	273

County	District	Community Group	Page Number
LOGAN	COYLE	G2	274
	CRESCENT	F2	275
	GUTHRIE	D1	276
	MULHALL-ORLANDO	G2	277
LOVE	GREENVILLE	H2	278
	MARIETTA	F2	279
	THACKERVILLE	G2	280
	TURNER	G2	281
MAJOR	ALINE-CLEO	H1	282
	CIMARRON	G1	283
	FAIRVIEW	F1	284
	RINGWOOD	G2	285
MARSHALL	KINGSTON	F2	286
	MADILL	E2	287
MAYES	ADAIR	F1	288
	CHOUTEAU-MAZIE	E2	289
	LOCUST GROVE	E2	290
	OSAGE	H2	291
	PRYOR	D1	292
	SALINA	F2	293
	SPAVINAW	H2	294
	WICKLIFFE	H2	295
McCLAIN	BLANCHARD	E1	296
	BYARS	H2	297
	DIBBLE	F1	298
	NEWCASTLE	E1	299
	PURCELL	E1	300
	WASHINGTON	F1	301
	WAYNE	G2	302
McCURTAIN	BATTIEST	G2	303
	BROKEN BOW	E2	304
	DENISON	G1	305
	EAGLETOWN	G2	306
	FOREST GROVE	H2	307
	GLOVER	H2	308
	HAWORTH	F2	309
	HOLLY CREEK	G2	310
	IDABEL	E2	311
	LUKFATA	G2	312
	SMITHVILLE	G2	313
	TOM	H2	314
	VALLIANT	E2	315
	WATSON	H2	316
MaINTOCH	WRIGHT CITY	G2	317
McINTOSH	CHECOTAH	E2	318
	EUFAULA	E2	319
	HANNA MIDWAY	H2	320
	MIDWAY	G2	321

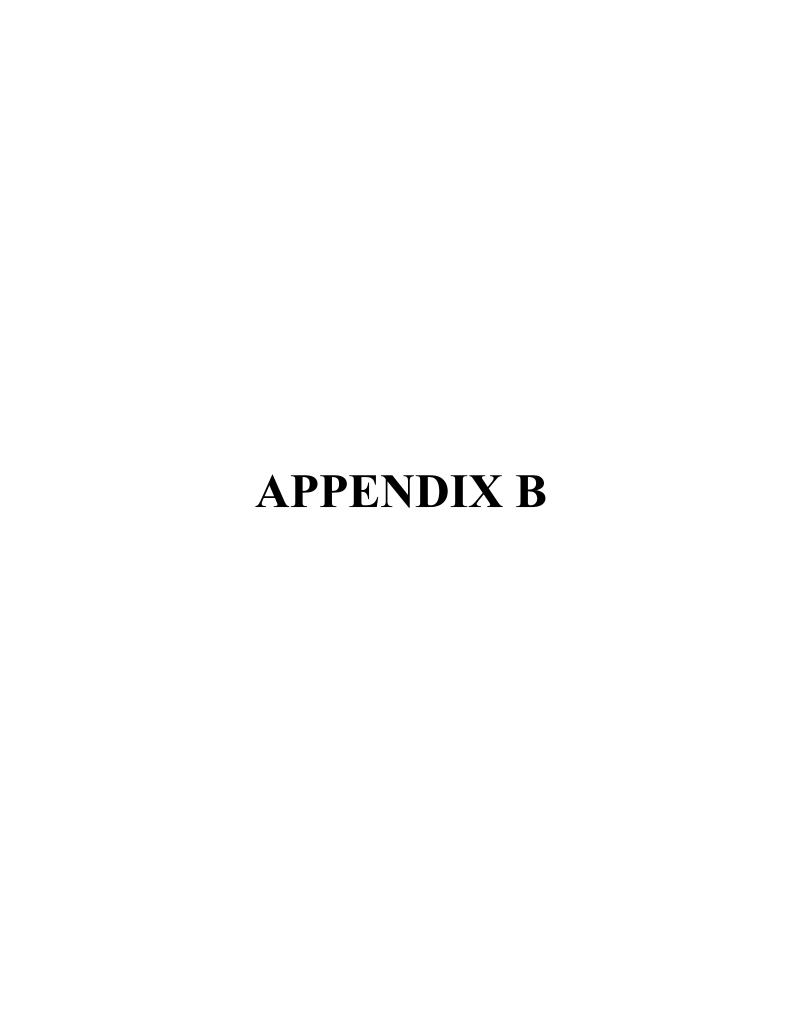
County	District	Community Group	Page Number
McINTOSH (continued)	RYAL	H2	322
,	STIDHAM	H2	323
MURRAY	DAVIS	F2	324
	SULPHUR	E2	325
MUSKOGEE	BOYNTON	H2	326
	BRAGGS	H2	327
	FORT GIBSON	E1	328
	HASKELL	F1	329
	HILLDALE	E1	330
	MUSKOGEE	C2	331
	OKTAHA	F1	332
	PORUM	G2	333
	WAINWRIGHT	H2	334
	WARNER	F2	335
	WEBBERS FALLS	G2	336
NOBLE	BILLINGS	H2	337
	FRONTIER	G2	338
	MORRISON	G2	339
	PERRY	E1	340
NOWATA	NOWATA	E1	341
	OKLAHOMA UNION	F2	342
OWENGWEE	SOUTH COFFEYVILLE	H1	343
OKFUSKEE	BEARDEN	H2	344
	BOLEY	H2	345
	GRAHAM	H2	346
	MASON	G2	347
	OKEMAH	F2	348
	PADEN	G2	349
OWI ALIOMA	WELEETKA	G2	350
OKLAHOMA	BETHANY CHOCTA WARGOMA DADK	E1	351
	CHOCTAW/NICOMA PARK	D1	352
	CROOKED OAK	F2	353 354
	CRUTCHO DEED CREEK	G2	354
	DEER CREEK	E1 B1	355 356
	EDMOND HARRAH	ът D1	356 357
	JONES	E1	358
	LUTHER	F1	359
	MILLWOOD	E2	360
	MWC/DEL CITY	B1	361
	OAKDALE	G1	362
	OKLAHOMA CITY	A2	363
	PUTNAM CITY	B1	364
	WESTERN HEIGHTS	D2	365
OKMULGEE	BEGGS	E2	366
	DEWAR	F2	367
	HENRYETTA	E2	368
	LIBERTY	H2	369
	LIDUKI I	112	507

County	District	Community Group	Page Number
OKMULGEE (continued)	MORRIS	E1	370
oranio z ozza (continuou)	OKMULGEE	E2	371
	PRESTON	F1	372
	SCHULTER	H2	373
	TWIN HILLS	G2	374
	WILSON	G2	375
OSAGE	ANDERSON	H2	376
	AVANT	H2	377
	BARNSDALL	G2	378
	BOWRING	H2	379
	BURBANK (CLOSED)	Н2	380
	HOMINY	F2	381
	McCORD	H1	382
	OSAGE HILLS	H1	383
	PAWHUSKA	E2	384
	PRUE	G2	385
	SHIDLER	G2	386
	WOODLAND	F2	387
	WYNONA	H2	388
OTTAWA	AFTON	G2	389
	COMMERCE	F2	390
	FAIRLAND	F2	391
	MIAMI	D2	392
	PICHER-CARDIN	G2	393
	QUAPAW	F2	394
	TURKEY FORD	H2	395
	WYANDOTTE	F2	396
PAWNEE	CLEVELAND	E2	397
	JENNINGS	H2	398
	PAWNEE	F2	399
PAYNE	CUSHING	E2	400
	GLENCOE	G2	401
	OAK GROVE	H1	402
	PERKINS-TRYON	E1	403
	RIPLEY	G2	404
	STILLWATER	C1	405
	YALE	F2	406
PITTSBURG	CANADIAN	G2	407
	CROWDER	G2	408
	FRINK-CHAMBERS	G2	409
	HAILEYVILLE	G2	410
	HARTSHORNE	F2	411
	HAYWOOD	H2	412
	INDIANOLA	G2	413
	KIOWA	G2	414
	KREBS	G2	415
	McALESTER	D2	416
	PITTSBURG	H2	417

County	District	Community Group	Page Number
PITTSBURG (continued)	QUINTON	G2	418
11113BOKG (continued)	SAVANNA	F2	419
	TANNEHILL	H2	420
PONTOTOC	ADA	D2	421
10110100	ALLEN	G2	422
	BYNG	E2	423
	LATTA	F1	424
	McLISH	H2	425
	PICKETT-CENTER	H2	426
	ROFF	G2	427
	STONEWALL	G2	428
	VANOSS	F2	429
POTTAWATOMIE	ASHER	H2	430
	BETHEL	E1	431
	DALE	F1	432
	EARLSBORO	G2	433
	GROVE	G1	434
	MACOMB	G2	435
	MAUD	G2	436
	McLOUD	E2	437
	NORTH ROCK CREEK	F2	438
	PLEASANT GROVE	H2	439
	S ROCK CREEK	G1	440
	SHAWNEE	D2	441
	TECUMSEH	D2	442
	WANETTE	G2	443
PUSHMATAHA	ALBION	H2	444
	ANTLERS	E2	445
	CLAYTON	G2	446
	MOYERS	H2	447
	NASHOBA	H2	448
	RATTAN	G2	449
DOCED MILLS	TUSKAHOMA	H2	450 451
ROGER MILLS	CHEYENNE HAMMON	G1 H2	451 452
	LEEDEY	п2 H1	432 453
	REYDON	H1	453 454
	SWEETWATER	H2	455
ROGERS	CATOOSA	D1	456
ROGERS	CHELSEA	E2	457
	CLAREMORE	D1	458
	FOYIL	F2	459
	INOLA	E1	460
	JUSTUS-TIAWAH	G1	461
	OOLOGAH-TALALA	E1	462
	SEQUOYAH	E1	463
	VERDIGRIS	F1	464
SEMINOLE	BOWLEGS	G2	465

County	District	Community Group	Page Number
•	BUTNER	G2	166
SEMINOLE (continued)	JUSTICE	H2	466 467
	KONAWA	п2 F2	468
	NEW LIMA	G2	468 469
	PLEASANT GROVE	H2	409 470
	SASAKWA	H2	470 471
	SEMINOLE	E2	471
	STROTHER	G2	472
	VARNUM	G2 G2	473 474
	WEWOKA	F2	474
SEQUOYAH	BELFONTE	H2	473 476
SEQUUTAII	BRUSHY	H2	470
	CENTRAL	F2	477
	GANS	G2	479
	GORE	F2	480
	LIBERTY	G2	481
	MARBLE CITY	H2	482
	MOFFETT	G2	483
	MULDROW	E2	484
	ROLAND	E2 E2	485
	SALLISAW	E2	486
	VIAN	F2	487
STEPHENS	BRAY-DOYLE	G2	488
STEITIENS	CENTRAL HIGH	G1	489
	COMANCHE	F2	490
	DUNCAN	D1	491
	EMPIRE	F1	492
	GRANDVIEW	H2	493
	MARLOW	E1	494
	VELMA-ALMA	F1	495
TEXAS	GOODWELL	H2	496
122416	GUYMON	D2	497
	HARDESTY	H2	498
	HOOKER	F1	499
	OPTIMA	H2	500
	STRAIGHT	H1	501
	TEXHOMA	G1	502
	TYRONE	G2	503
	YARBROUGH	H2	504
TILLMAN	DAVIDSON	H2	505
	FREDERICK	E2	506
	GRANDFIELD	G2	507
	TIPTON	G2	508
TULSA	BERRYHILL	E1	509
2 - 2 - 2	BIXBY	D1	510
	BROKEN ARROW	B1	511
	COLLINSVILLE	E1	512
	GLENPOOL	D1	513
			-

County	District	Community Group	Page Number
TULSA (continued)	JENKS	C1	514
,	KEYSTONE	F2	515
	LEONARD	H1	516
	LIBERTY	F1	517
	OWASSO	C1	518
	SAND SPRINGS	C1	519
	SKIATOOK	D1	520
	SPERRY	E1	521
	TULSA	A2	522
	UNION	B1	523
WAGONER	COWETA	D1	524
	OKAY	G2	525
	PORTER CONSOLIDATED	G2	526
	WAGONER	D2	527
WASHINGTON	BARTLESVILLE	C1	528
	CANEY VALLEY	F1	529
	COPAN	G1	530
	DEWEY	E1	531
WASHITA	BURNS FLAT-DILL CITY	F2	532
	CANUTE	G2	533
	CORDELL	F2	534
	SENTINEL	G2	535
	WASHITA HEIGHTS	H2	536
WOODS	ALVA	E1	537
	FREEDOM	H2	538
	WAYNOKA	G2	539
WOODWARD	FORT SUPPLY	H2	540
	MOORELAND	G1	541
	SHARON-MUTUAL	G1	542
	WOODWARD	D1	543



Community				Page
Group	County	District	Book	Number
A2	OKLAHOMA	OKLAHOMA CITY	Volume 2 of 2	363
A2	TULSA	TULSA	Volume 2 of 2	522
B1	TULSA	BROKEN ARROW	Volume 2 of 2	511
B1	OKLAHOMA	EDMOND	Volume 2 of 2	356
B1	CLEVELAND	MOORE	Volume 1 of 2	99
B1	OKLAHOMA	MWC/DEL CITY	Volume 2 of 2	361
B1	CLEVELAND	NORMAN	Volume 1 of 2	101
B1	OKLAHOMA	PUTNAM CITY	Volume 2 of 2	364
B1	TULSA	UNION	Volume 2 of 2	523
B2	COMANCHE	LAWTON	Volume 1 of 2	115
C1	WASHINGTON	BARTLESVILLE	Volume 2 of 2	528
C1	GARFIELD	ENID	Volume 1 of 2	164
C1	TULSA	JENKS	Volume 2 of 2	514
C1	CANADIAN	MUSTANG	Volume 1 of 2	60
C1	TULSA	OWASSO	Volume 2 of 2	518
C1	TULSA	SAND SPRINGS	Volume 2 of 2	519
C1	PAYNE	STILLWATER	Volume 2 of 2	405
C1	CANADIAN	YUKON	Volume 1 of 2	64
C2	MUSKOGEE	MUSKOGEE	Volume 2 of 2	331
C2	KAY	PONCA CITY	Volume 1 of 2	232
D1	JACKSON	ALTUS	Volume 1 of 2	209
D1	TULSA	BIXBY	Volume 2 of 2	510
D1	ROGERS	CATOOSA	Volume 2 of 2	456
D1	GRADY	CHICKASHA	Volume 1 of 2	180
D1	OKLAHOMA	CHOCTAW/NICOMA PARK	Volume 2 of 2	352
D1	ROGERS	CLAREMORE	Volume 2 of 2	458
D1	WAGONER	COWETA	Volume 2 of 2	524
D1	STEPHENS	DUNCAN	Volume 2 of 2	491
D1	BECKHAM	ELK CITY	Volume 1 of 2	28
D1	TULSA	GLENPOOL	Volume 2 of 2	513
D1	LOGAN	GUTHRIE	Volume 2 of 2	276
D1	OKLAHOMA	HARRAH	Volume 2 of 2	357
D1	CLEVELAND	NOBLE	Volume 1 of 2	100
D1	MAYES	PRYOR	Volume 2 of 2	292
D1	CREEK	SAPULPA	Volume 1 of 2	139
D1	TULSA	SKIATOOK	Volume 2 of 2	520
D1	WOODWARD	WOODWARD	Volume 2 of 2	543
D2	PONTOTOC	ANADARKO	Volume 2 of 2	421
D2	CADDO	ANADARKO	Volume 1 of 2 Volume 1 of 2	44 65
D2 D2	CARTER BRYAN	ARDMORE DURANT	Volume 1 of 2	65 41
D2 D2	CANADIAN	EL RENO	Volume 1 of 2	58
D2 D2	DELAWARE	GROVE	Volume 1 of 2	147
D2 D2	TEXAS	GUYMON	Volume 2 of 2	497
D2 D2	PITTSBURG	McALESTER	Volume 2 of 2	416
D2 D2	OTTAWA	MIAMI	Volume 2 of 2 Volume 2 of 2	392
D2 D2	POTTAWATOMIE	SHAWNEE	Volume 2 of 2	441
D2	CHEROKEE	TAHLEQUAH	Volume 1 of 2	83
· -	- · -	* -		

Community				Page
Group	County	District	Book	Number
D2	POTTAWATOMIE	TECUMSEH	Volume 2 of 2	442
D2	WAGONER	WAGONER	Volume 2 of 2	527
D2	OKLAHOMA	WESTERN HEIGHTS	Volume 2 of 2	365
E1	WOODS	ALVA	Volume 2 of 2	537
E1	TULSA	BERRYHILL	Volume 2 of 2	509
E1	OKLAHOMA	BETHANY	Volume 2 of 2	351
E1	POTTAWATOMIE	BETHEL	Volume 2 of 2	431
E1	McCLAIN	BLANCHARD	Volume 2 of 2	296
E1	GRADY	BRIDGE CREEK	Volume 1 of 2	179
E1	COMANCHE	CACHE	Volume 1 of 2	108
E1	LINCOLN	CHANDLER	Volume 1 of 2	267
E1	TULSA	COLLINSVILLE	Volume 2 of 2	512
E1	OKLAHOMA	DEER CREEK	Volume 2 of 2	355
E1	WASHINGTON	DEWEY	Volume 2 of 2	531
E1	COMANCHE	ELGIN	Volume 1 of 2	110
E1	MUSKOGEE	FORT GIBSON	Volume 2 of 2	328
E1	MUSKOGEE	HILLDALE	Volume 2 of 2	330
E1	ROGERS	INOLA	Volume 2 of 2	460
E1	OKLAHOMA	JONES	Volume 2 of 2	358
E1	CLEVELAND	LEXINGTON	Volume 1 of 2	97
E1	GARVIN	LINDSAY	Volume 1 of 2	170
E1	CARTER	LONE GROVE	Volume 1 of 2	69
E1	CREEK	MANNFORD	Volume 1 of 2	133
E1	STEPHENS	MARLOW	Volume 2 of 2	494
E1	OKMULGEE	MORRIS	Volume 2 of 2	370
E1	McCLAIN	NEWCASTLE	Volume 2 of 2	299
E1	NOWATA	NOWATA	Volume 2 of 2	341
E1	ROGERS	OOLOGAH-TALALA	Volume 2 of 2	462
E1	PAYNE	PERKINS-TRYON	Volume 2 of 2	403
E1	NOBLE	PERRY	Volume 2 of 2	340
E1	CANADIAN	PIEDMONT	Volume 1 of 2	61
E1	CARTER	PLAINVIEW	Volume 1 of 2	70
E1	McCLAIN	PURCELL	Volume 2 of 2	300
E1	ROGERS	SEQUOYAH	Volume 2 of 2	463
E1	TULSA	SPERRY	Volume 2 of 2	521
E1	GRADY	TUTTLE	Volume 1 of 2	187
E1	CUSTER	WEATHERFORD	Volume 1 of 2	144
E2	PUSHMATAHA	ANTLERS	Volume 2 of 2	445
E2	OKMULGEE	BEGGS	Volume 2 of 2	366
E2	KAY	BLACKWELL	Volume 1 of 2	226
E2	CREEK M-CHRTAIN	BRISTOW	Volume 1 of 2	126
E2	McCURTAIN	BROKEN BOW	Volume 2 of 2	304
E2	PONTOTOC	BYNG	Volume 2 of 2	423
E2	McINTOSH POCEPS	CHELSEA	Volume 2 of 2	318
E2	ROGERS	CHOLITEAU MAZIE	Volume 2 of 2	457
E2 E2	MAYES PAWNEE	CHOUTEAU-MAZIE CLEVELAND	Volume 2 of 2 Volume 2 of 2	289
E2 E2	CUSTER	CLEVELAND	Volume 2 of 2 Volume 1 of 2	397 142
$\mathbf{L}\mathbf{Z}$	CUSIER	CLINION	volume i of 2	142

Community				Page
Group	County	District	Book	Number
E2	PAYNE	CUSHING	Volume 2 of 2	400
E2	CARTER	DICKSON	Volume 1 of 2	66
E2	McINTOSH	EUFAULA	Volume 2 of 2	319
E2	TILLMAN	FREDERICK	Volume 2 of 2	506
E2	OKMULGEE	HENRYETTA	Volume 2 of 2	368
E2	HUGHES	HOLDENVILLE	Volume 1 of 2	205
E2	CHOCTAW	HUGO	Volume 1 of 2	90
E2	McCURTAIN	IDABEL	Volume 2 of 2	311
E2	DELAWARE	JAY	Volume 1 of 2	148
E2	CREEK	KELLYVILLE	Volume 1 of 2	130
E2	KINGFISHER	KINGFISHER	Volume 1 of 2	237
E2	CLEVELAND	LITTLE AXE	Volume 1 of 2	98
E2	MAYES	LOCUST GROVE	Volume 2 of 2	290
E2	MARSHALL	MADILL	Volume 2 of 2	287
E2	POTTAWATOMIE	McLOUD	Volume 2 of 2	437
E2	OKLAHOMA	MILLWOOD	Volume 2 of 2	360
E2	SEQUOYAH	MULDROW	Volume 2 of 2	484
E2	OKMULGEE	OKMULGEE	Volume 2 of 2	371
E2	GARVIN	PAULS VALLEY	Volume 1 of 2	173
E2	OSAGE	PAWHUSKA	Volume 2 of 2	384
E2	LE FLORE	POTEAU	Volume 1 of 2	259
E2	SEQUOYAH	ROLAND	Volume 2 of 2	485
E2	SEQUOYAH	SALLISAW	Volume 2 of 2	486
E2	SEMINOLE	SEMINOLE	Volume 2 of 2	472
E2	LE FLORE	SPIRO	Volume 1 of 2	261
E2	HASKELL	STIGLER	Volume 1 of 2	201
E2	ADAIR	STILWELL	Volume 1 of 2	9
E2	MURRAY	SULPHUR	Volume 2 of 2	325
E2	McCURTAIN	VALLIANT	Volume 2 of 2	315
E2	CRAIG	VINITA	Volume 1 of 2	122
E2	LATIMER	WILBURTON	Volume 1 of 2	247
F1	MAYES	ADAIR	Volume 2 of 2	288
F1	WASHINGTON	CANEY VALLEY	Volume 2 of 2	529
F1	GARFIELD	CHISHOLM	Volume 1 of 2	161
F1	POTTAWATOMIE	DALE	Volume 2 of 2	432
F1	McCLAIN	DIBBLE	Volume 2 of 2	298
F1	STEPHENS	EMPIRE	Volume 2 of 2	492
F1	MAJOR	FAIRVIEW	Volume 2 of 2	284
F1	MUSKOGEE	HASKELL	Volume 2 of 2	329
F1	CARTER	HEALDTON HOOKER	Volume 1 of 2	68 400
F1	TEXAS	LATTA	Volume 2 of 2	499 424
F1 F1	PONTOTOC TULSA	LIBERTY	Volume 2 of 2 Volume 2 of 2	424 517
F1	CREEK	LONE STAR	Volume 1 of 2	132
F1	OKLAHOMA	LUTHER	Volume 2 of 2	359
F1	LINCOLN	MEEKER	Volume 1 of 2	269
F1	BECKHAM	MERRITT	Volume 1 of 2	30
F1	GRADY	MINCO	Volume 1 of 2	183
			· · · · · · · · · · · · · · · · · · ·	

Community				Page
Group	County	District	Book	Number
F1	CREEK	MOUNDS	Volume 1 of 2	135
F1	KAY	NEWKIRK	Volume 1 of 2	230
F1	MUSKOGEE	OKTAHA	Volume 2 of 2	332
F1	GARFIELD	PIONEER-PLEASANT VALE	Volume 1 of 2	167
F1	LINCOLN	PRAGUE	Volume 1 of 2	270
F1	OKMULGEE	PRESTON	Volume 2 of 2	372
F1	LINCOLN	STROUD	Volume 1 of 2	271
F1	STEPHENS	VELMA-ALMA	Volume 2 of 2	495
F1	ROGERS	VERDIGRIS	Volume 2 of 2	464
F1	COTTON	WALTERS	Volume 1 of 2	119
F1	McCLAIN	WASHINGTON	Volume 2 of 2	301
F2	ATOKA	ATOKA	Volume 1 of 2	16
F2	CADDO	BOONE-APACHE	Volume 1 of 2	46
F2	CHEROKEE	BRIGGS	Volume 1 of 2	74
F2	WASHITA	BURNS FLAT-DILL CITY	Volume 2 of 2	532
F2	BRYAN	CALERA	Volume 1 of 2	39
F2	CADDO	CARNEGIE	Volume 1 of 2	47
F2	SEQUOYAH	CENTRAL	Volume 2 of 2	478
F2	COAL	COALGATE	Volume 1 of 2	103
F2	BRYAN	COLBERT	Volume 1 of 2	40
F2	DELAWARE	COLCORD	Volume 1 of 2	146
F2	STEPHENS	COMANCHE	Volume 2 of 2	490
F2	OTTAWA	COMMERCE	Volume 2 of 2	390
F2	WASHITA	CORDELL	Volume 2 of 2	534
F2	LOGAN	CRESCENT	Volume 2 of 2	275
F2	OKLAHOMA	CROOKED OAK	Volume 2 of 2	353
F2	MURRAY	DAVIS	Volume 2 of 2	324
F2	OKMULGEE	DEWAR	Volume 2 of 2	367
F2 F2	CREEK OTTAWA	DRUMRIGHT	Volume 1 of 2	128
		FAIRLAND	Volume 2 of 2	391
F2 F2	ROGERS	FOYIL GORE	Volume 2 of 2	459
F2 F2	SEQUOYAH PITTSBURG	HARTSHORNE	Volume 2 of 2 Volume 2 of 2	480 411
F2 F2	McCURTAIN	HAWORTH	Volume 2 of 2	309
F2 F2	LE FLORE	HEAVENER	Volume 1 of 2	252
F2	KINGFISHER	HENNESSEY	Volume 1 of 2	236
F2	CADDO	HINTON	Volume 1 of 2	52
F2	KIOWA	HOBART	Volume 1 of 2	240
F2	HARMON	HOLLIS	Volume 1 of 2	195
F2	OSAGE	HOMINY	Volume 2 of 2	381
F2	CHEROKEE	HULBERT	Volume 1 of 2	76
F2	DELAWARE	KANSAS	Volume 1 of 2	149
F2	CRAIG	KETCHUM	Volume 1 of 2	121
F2	CHEROKEE	KEYS	Volume 1 of 2	77
F2	TULSA	KEYSTONE	Volume 2 of 2	515
F2	MARSHALL	KINGSTON	Volume 2 of 2	286
F2	SEMINOLE	KONAWA	Volume 2 of 2	468
F2	GREER	MANGUM	Volume 1 of 2	194

Community				Page
Group	County	District	Book	Number
F2	LOVE	MARIETTA	Volume 2 of 2	279
F2	ADAIR	MARYETTA	Volume 1 of 2	5
F2	POTTAWATOMIE	NORTH ROCK CREEK	Volume 2 of 2	438
F2	OKFUSKEE	OKEMAH	Volume 2 of 2	348
F2	NOWATA	OKLAHOMA UNION	Volume 2 of 2	342
F2	LE FLORE	PANAMA	Volume 1 of 2	257
F2	PAWNEE	PAWNEE	Volume 2 of 2	399
F2	LE FLORE	POCOLA	Volume 1 of 2	258
F2	OTTAWA	QUAPAW	Volume 2 of 2	394
F2	GRADY	RUSH SPRINGS	Volume 1 of 2	186
F2	MAYES	SALINA	Volume 2 of 2	293
F2	PITTSBURG	SAVANNA	Volume 2 of 2	419
F2	BECKHAM	SAYRE	Volume 1 of 2	31
F2	BRYAN	SILO	Volume 1 of 2	43
F2	KIOWA	SNYDER	Volume 1 of 2	243
F2	GARVIN	STRATFORD	Volume 1 of 2	174
F2	LE FLORE	TALIHINA	Volume 1 of 2	262
F2	CUSTER	THOMAS-FAY-CUSTER	Volume 1 of 2	143
F2	JOHNSTON	TISHOMINGO	Volume 1 of 2	224
F2	KAY	TONKAWA	Volume 1 of 2	233
F2	PONTOTOC	VANOSS	Volume 2 of 2	429
F2	SEQUOYAH	VIAN	Volume 2 of 2	487
F2	MUSKOGEE	WARNER	Volume 2 of 2	335
F2	BLAINE	WATONGA	Volume 1 of 2	35
F2	LINCOLN	WELLSTON	Volume 1 of 2	272
F2	ADAIR	WESTVILLE	Volume 1 of 2	11
F2	SEMINOLE	WEWOKA	Volume 2 of 2	475
F2	CARTER	WILSON	Volume 1 of 2	72
F2	LE FLORE	WISTER	Volume 1 of 2	264
F2	OSAGE	WOODLAND	Volume 2 of 2	387
F2	OTTAWA	WYANDOTTE	Volume 2 of 2	396
F2	GARVIN	WYNNEWOOD	Volume 1 of 2	176
F2	PAYNE	YALE	Volume 2 of 2	406
G1	GRADY	AMBER-POCASSET	Volume 1 of 2	178
G1	CUSTER	ARAPAHO	Volume 1 of 2	140
G1	BEAVER	BEAVER	Volume 1 of 2	24
G1	JACKSON	BLAIR	Volume 1 of 2	210
G1	HARPER	BUFFALO	Volume 1 of 2	196
G1	KINGFISHER	CASHION	Volume 1 of 2	234
G1	STEPHENS	CENTRAL HIGH	Volume 2 of 2	489
G1	ALFALFA	CHEROKEE	Volume 1 of 2	14
G1	ROGER MILLS	CHEYENNE	Volume 2 of 2	451
G1	MAJOR	CODAN	Volume 2 of 2	283
G1	WASHINGTON	COPAN	Volume 2 of 2	530
G1	McCURTAIN	DENISON	Volume 2 of 2	305
G1	GARVIN	DRUMMOND ELMORE CITY-PERNELL	Volume 1 of 2	163
G1	GARVIN		Volume 1 of 2	169
G1	COMANCHE	FLETCHER	Volume 1 of 2	111

Community				Page
Group	County	District	Book	Number
G1	GREER	GRANITE	Volume 1 of 2	193
G1	POTTAWATOMIE	GROVE	Volume 2 of 2	434
G1	ROGERS	JUSTUS-TIAWAH	Volume 2 of 2	461
G1	CREEK	KIEFER	Volume 1 of 2	131
G1	HARPER	LAVERNE	Volume 1 of 2	197
G1	GRANT	MEDFORD	Volume 1 of 2	190
G1	WOODWARD	MOORELAND	Volume 2 of 2	541
G1	JACKSON	NAVAJO	Volume 1 of 2	213
G1	OKLAHOMA	OAKDALE	Volume 2 of 2	362
G1	KINGFISHER	OKARCHE	Volume 1 of 2	239
G1	BLAINE	OKEENE	Volume 1 of 2	34
G1	GRADY	PIONEER	Volume 1 of 2	185
G1	GRANT	POND CREEK-HUNTER	Volume 1 of 2	191
G1	CREEK	PRETTY WATER	Volume 1 of 2	138
G1	POTTAWATOMIE	S ROCK CREEK	Volume 2 of 2	440
G1	WOODWARD	SHARON-MUTUAL	Volume 2 of 2	542
G1	COMANCHE	STERLING	Volume 1 of 2	116
G1	TEXAS	TEXHOMA	Volume 2 of 2	502
G1	BEAVER	TURPIN	Volume 1 of 2	26
G1	CANADIAN	UNION CITY	Volume 1 of 2	63
G1	DEWEY	VICI	Volume 1 of 2	156
G1	GARFIELD	WAUKOMIS	Volume 1 of 2	168
G1	CRAIG	WELCH	Volume 1 of 2	123
G2	BRYAN	ACHILLE	Volume 1 of 2	36
G2	OTTAWA	AFTON	Volume 2 of 2	389
G2	LINCOLN	AGRA	Volume 1 of 2	265
G2	GRADY	ALEX ALLEN	Volume 1 of 2	177 422
G2 G2	PONTOTOC CREEK	ALLEN-BOWDEN	Volume 2 of 2 Volume 1 of 2	125
G2 G2	LE FLORE	ARKOMA	Volume 1 of 2	248
G2 G2	OSAGE	BARNSDALL	Volume 2 of 2	378
G2 G2	McCURTAIN	BATTIEST	Volume 2 of 2	303
G2 G2	CADDO	BINGER-ONEY	Volume 1 of 2	45
G2 G2	COMANCHE	BISHOP	Volume 1 of 2	107
G2 G2	CIMARRON	BOISE CITY	Volume 1 of 2	93
G2 G2	LE FLORE	BOKOSHE	Volume 1 of 2	249
G2	CHOCTAW	BOSWELL	Volume 1 of 2	86
G2	SEMINOLE	BOWLEGS	Volume 2 of 2	465
G2	STEPHENS	BRAY-DOYLE	Volume 2 of 2	488
G2	SEMINOLE	BUTNER	Volume 2 of 2	466
G2	BRYAN	CADDO	Volume 1 of 2	38
G2	CANADIAN	CALUMET	Volume 1 of 2	56
G2	LE FLORE	CAMERON	Volume 1 of 2	250
G2	PITTSBURG	CANADIAN	Volume 2 of 2	407
G2	ATOKA	CANEY	Volume 1 of 2	17
G2	BLAINE	CANTON	Volume 1 of 2	32
G2	WASHITA	CANUTE	Volume 2 of 2	533
G2	ADAIR	CAVE SPRINGS	Volume 1 of 2	2

Community				Page
Group	County	District	Book	Number
G2	COMANCHE	CHATTANOOGA	Volume 1 of 2	109
G2	PUSHMATAHA	CLAYTON	Volume 2 of 2	446
G2	GARFIELD	COVINGTON-DOUGLAS	Volume 1 of 2	162
G2	LOGAN	COYLE	Volume 2 of 2	274
G2	PITTSBURG	CROWDER	Volume 2 of 2	408
G2	OKLAHOMA	CRUTCHO	Volume 2 of 2	354
G2	CADDO	CYRIL	Volume 1 of 2	49
G2	LINCOLN	DAVENPORT	Volume 1 of 2	268
G2	CREEK	DEPEW	Volume 1 of 2	127
G2	McCURTAIN	EAGLETOWN	Volume 2 of 2	306
G2	POTTAWATOMIE	EARLSBORO	Volume 2 of 2	433
G2	CADDO	FORT COBB-BROXTON	Volume 1 of 2	50
G2	CHOCTAW	FORT TOWSON	Volume 1 of 2	87
G2	CARTER	FOX	Volume 1 of 2	67
G2	PITTSBURG	FRINK-CHAMBERS	Volume 2 of 2	409
G2	NOBLE	FRONTIER	Volume 2 of 2	338
G2	SEQUOYAH	GANS	Volume 2 of 2	479
G2	GARFIELD	GARBER	Volume 1 of 2	165
G2	BLAINE	GEARY	Volume 1 of 2	33
G2	COMANCHE	GERONIMO	Volume 1 of 2	113
G2	PAYNE	GLENCOE	Volume 2 of 2	401
G2	CHEROKEE	GRAND VIEW	Volume 1 of 2	75 507
G2	TILLMAN	GRANDFIELD	Volume 2 of 2	507
G2	PITTSBURG	HAILEYVILLE	Volume 2 of 2	410
G2	LE FLORE	HODGEN	Volume 1 of 2	253
G2	McCURTAIN	HOLLY CREEK	Volume 2 of 2	310
G2	LE FLORE CADDO	HOWE HYDRO-EAKLY	Volume 1 of 2	254
G2 G2	PITTSBURG	INDIANOLA	Volume 1 of 2	53 413
G2 G2	HASKELL	KEOTA	Volume 2 of 2 Volume 1 of 2	198
G2 G2	PITTSBURG	KIOWA	Volume 2 of 2	414
G2 G2	PITTSBURG	KREBS	Volume 2 of 2 Volume 2 of 2	414
G2 G2	SEQUOYAH	LIBERTY	Volume 2 of 2	481
G2 G2	McCURTAIN	LUKFATA	Volume 2 of 2 Volume 2 of 2	312
G2 G2	POTTAWATOMIE	MACOMB	Volume 2 of 2	435
G2 G2	OKFUSKEE	MASON	Volume 2 of 2	347
G2 G2	POTTAWATOMIE	MAUD	Volume 2 of 2	436
G2 G2	GARVIN	MAYSVILLE	Volume 1 of 2	171
G2 G2	HASKELL	McCURTAIN	Volume 1 of 2	200
G2 G2	McINTOSH	MIDWAY	Volume 2 of 2	321
G2 G2	SEQUOYAH	MOFFETT	Volume 2 of 2	483
G2 G2	NOBLE	MORRISON	Volume 2 of 2	339
G2 G2	DELAWARE	MOSELEY	Volume 1 of 2	152
G2 G2	KIOWA	MOUNTAIN VIEW-GOTEBO	Volume 1 of 2	242
G2 G2	LOGAN	MULHALL-ORLANDO	Volume 2 of 2	277
G2 G2	SEMINOLE	NEW LIMA	Volume 2 of 2 Volume 2 of 2	469
G2 G2	GRADY	NINNEKAH	Volume 1 of 2	184
G2 G2	DELAWARE	OAKS-MISSION	Volume 1 of 2	153

Community Page					
Group	County	District	Book	Number	
G2	CREEK	OILTON	Volume 1 of 2	136	
G2	WAGONER	OKAY	Volume 2 of 2	525	
G2	CREEK	OLIVE	Volume 1 of 2	137	
G2	OKFUSKEE	PADEN	Volume 2 of 2	349	
G2	LATIMER	PANOLA	Volume 1 of 2	245	
G2	GARVIN	PAOLI	Volume 1 of 2	172	
G2	ADAIR	PEAVINE	Volume 1 of 2	6	
G2	OTTAWA	PICHER-CARDIN	Volume 2 of 2	393	
G2	WAGONER	PORTER CONSOLIDATED	Volume 2 of 2	526	
G2	MUSKOGEE	PORUM	Volume 2 of 2	333	
G2	OSAGE	PRUE	Volume 2 of 2	385	
G2	PITTSBURG	QUINTON	Volume 2 of 2	418	
G2	PUSHMATAHA	RATTAN	Volume 2 of 2	449	
G2	JEFFERSON	RINGLING	Volume 1 of 2	215	
G2	MAJOR	RINGWOOD	Volume 2 of 2	285	
G2	PAYNE	RIPLEY	Volume 2 of 2	404	
G2	BRYAN	ROCK CREEK	Volume 1 of 2	42	
G2	PONTOTOC	ROFF	Volume 2 of 2	427	
G2	JEFFERSON	RYAN	Volume 1 of 2	216	
G2	DEWEY	SEILING	Volume 1 of 2	154	
G2	WASHITA	SENTINEL	Volume 2 of 2	535	
G2	OSAGE	SHIDLER	Volume 2 of 2	386	
G2	McCURTAIN	SMITHVILLE	Volume 2 of 2	313	
G2	PONTOTOC	STONEWALL	Volume 2 of 2	428	
G2	SEMINOLE	STROTHER	Volume 2 of 2	473	
G2	COTTON	TEMPLE	Volume 1 of 2	118	
G2	CHEROKEE	TENKILLER	Volume 1 of 2	84	
G2	LOVE	THACKERVILLE	Volume 2 of 2	280	
G2	ALFALFA	TIMBERLAKE	Volume 1 of 2	15	
G2	TILLMAN	TIPTON	Volume 2 of 2	508	
G2	LOVE	TURNER	Volume 2 of 2	281	
G2	ATOKA	TUSHKA	Volume 1 of 2	22	
G2	OKMULGEE	TWIN HILLS	Volume 2 of 2	374	
G2	TEXAS	TYRONE	Volume 2 of 2	503	
G2	SEMINOLE	VARNUM	Volume 2 of 2	474	
G2	GRADY	VERDEN	Volume 1 of 2	188	
G2	POTTAWATOMIE	WANETTE	Volume 2 of 2	443	
G2	ADAIR	WATTS	Volume 1 of 2	10	
G2	JEFFERSON McCLAIN	WAURIKA WAYNE	Volume 1 of 2 Volume 2 of 2	218	
G2 G2	McCLAIN WOODS	WAYNOKA	Volume 2 of 2	302 539	
G2 G2	MUSKOGEE	WEBBERS FALLS	Volume 2 of 2	336	
G2 G2	OKFUSKEE	WELEETKA	Volume 2 of 2 Volume 2 of 2	350	
G2 G2	HUGHES	WELEETKA WETUMKA	Volume 1 of 2	208	
G2 G2	GARVIN	WHITEBEAD	Volume 1 of 2	208 175	
G2 G2	OKMULGEE	WILSON	Volume 2 of 2	375	
G2 G2	CHEROKEE	WOODALL	Volume 1 of 2	85	
G2 G2	McCURTAIN	WRIGHT CITY	Volume 2 of 2	317	
02	1,10001(17111)	,,100111 011 1	VOIGING Z OI Z	317	

Group County District Book Number G2 ADAIR ZION Volume 1 of 2 12 H1 MAJOR ALINE-CLEO Volume 1 of 2 23 H1 CANADIAN BANNER Volume 1 of 2 23 H1 CANADIAN BANNER Volume 1 of 2 141 H1 COMANCHE FLOWER MOUND Volume 1 of 2 141 H1 COMANCHE FLOWER MOUND Volume 1 of 2 181 H1 KRAY KILDARE Volume 1 of 2 229 H1 GRADY FRIEND Volume 1 of 2 229 H1 GRADY KILDARE Volume 1 of 2 229 H1 GRADY KILDARE Volume 2 of 2 463 H1 TULSA LEEDERY Volume 2 of 2 456 H1 TULSA LEONARD Volume 2 of 2 382 H1 OSAGE MCCORD Volume 1 of 2 102 H1 OSAGE MCORD <t< th=""><th>Community</th><th></th><th></th><th></th><th>Page</th></t<>	Community				Page
HI	Group	County	District	Book	Number
HI	G2	ADAIR	ZION	Volume 1 of 2	12
HI	H1	MAJOR	ALINE-CLEO	Volume 2 of 2	282
HI	H1	BEAVER	BALKO	Volume 1 of 2	23
HI	H1	CANADIAN	BANNER	Volume 1 of 2	55
H1	H1	CUSTER	BUTLER	Volume 1 of 2	141
HI	H1	COMANCHE	FLOWER MOUND	Volume 1 of 2	112
HI GARFIELD KREMLIN-HILLSDALE Volume 1 of 2 166 HI ROGER MILLS LEEDEY Volume 2 of 2 453 HI TULSA LEONARD Volume 2 of 2 516 HI CANADIAN MAPLE Volume 1 of 2 59 HI OSAGE McCORD Volume 2 of 2 332 HI GRADY MIDDLEBERG Volume 1 of 2 182 HI PAYNE OAK GROVE Volume 2 of 2 402 HI OSAGE OSAGE HILLS Volume 2 of 2 402 HI OSAGE OSAGE HILLS Volume 2 of 2 454 HI CLEVELAND ROBIN HILL Volume 1 of 2 102 HI ELLIS SHATTUCK Volume 1 of 2 160 HI NOWATA SOUTH COFFEYVILLE Volume 2 of 2 343 HI TEXAS STRAIGHT Volume 2 of 2 501 H2 PUSHMATAHA ALBION Volume 2 of 2 444 H2 OSAGE ANDERSON Volume 2 of 2 376 H2 ELLIS ARNETT Volume 1 of 2 157 H2 POTTAWATOMIE ASHER Volume 2 of 2 377 H2 OSAGE BARNET Volume 2 of 2 377 H2 OSAGE BEARDEN Volume 2 of 2 377 H2 OSAGE BOWRING Volume 1 of 2 1 H2 BRYAN BENINGTON Volume 1 of 2 1 H2 BRYAN BENINGTON Volume 1 of 2 1 H2 ROBLE BILLINGS Volume 2 of 2 337 H2 CAAIG BILUEJACKET Volume 1 of 2 120 H2 OSAGE BOWRING Volume 2 of 2 337 H2 CRAIG BILUEJACKET Volume 2 of 2 337 H2 CRAIG BILUEJACKET Volume 2 of 2 337 H2 CRAIG BILUEJACKET Volume 2 of 2 337 H2 OSAGE BOWRING Volume 2 of 2 337 H2 OSAGE BOWRING Volume 2 of 2 344 H2 SEQUOYAH BRUSHY Volume 2 of 2 345 H2 MUSKOGEE BRAGGS Volume 2 of 2 3	H1	GRADY	FRIEND	Volume 1 of 2	181
HI	H1	KAY	KILDARE	Volume 1 of 2	229
HI	H1	GARFIELD	KREMLIN-HILLSDALE	Volume 1 of 2	166
H1	H1	ROGER MILLS	LEEDEY	Volume 2 of 2	453
HI	H1	TULSA	LEONARD	Volume 2 of 2	516
H1 GRADY MIDDLEBERG Volume 1 of 2 182 H1 PAYNE OAK GROVE Volume 2 of 2 402 H1 OSAGE OSAGE HILLS Volume 2 of 2 383 H1 ROGER MILLS REYDON Volume 2 of 2 454 H1 CLEVELAND ROBIN HILL Volume 1 of 2 102 H1 ELLIS SHATTUCK Volume 1 of 2 160 H1 NOWATA SOUTH COFFEYVILLE Volume 2 of 2 343 H1 TEXAS STRAIGHT Volume 2 of 2 501 H2 PUSHMATAHA ALBION Volume 2 of 2 444 H2 OSAGE ANDERSON Volume 2 of 2 376 H2 ELLIS ARNETT Volume 1 of 2 157 H2 POTTAWATOMIE ASHER Volume 2 of 2 430 H2 OSAGE AVANT Volume 2 of 2 377 H2 OKFUSKEE BEARDEN Volume 2 of 2 377 H2 OKFUSKEE BEARDEN Volume 2 of 2 377 H2 SEQUOYAH BELFONTE Volume 2 of 2 374 H2 BRYAN BENNINGTON Volume 1 of 2 1 H2 BRYAN BENNINGTON Volume 1 of 2 1 H2 BRYAN BENNINGTON Volume 1 of 2 1 H2 OSAGE BULEJACKET Volume 1 of 2 117 H2 OKFUSKEE BOLEY Volume 2 of 2 337 H2 CRAIG BLUEJACKET Volume 1 of 2 120 H2 OKFUSKEE BOLEY Volume 2 of 2 379 H2 MUSKOGEE BRAGGS Volume 2 of 2 379 H2 ALFALFA BURBANK (CLOSED) Volume 1 of 2 244 H2 OSAGE BURBANK (CLOSED) Volume 1 of 2 244 H2 OSAGE BURBANK (CLOSED) Volume 1 of 2 244 H2 OSAGE BURBANK (CLOSED) Volume 2 of 2 379 H2 HUGHES CALVIN Volume 1 of 2 203 H2 HUGHES CALVIN Volume 1 of 2 206 H2 BECKHAM CARTER (CLOSED) Volume 1 of 2 266 H2 BECKHAM CARTER (CLOSED) Volume 1 of 2 270 H2 CADDO CEMENT Volume 1 of 2 48	H1	CANADIAN			
H1	H1	OSAGE	McCORD	Volume 2 of 2	382
H1		GRADY		Volume 1 of 2	
H1					
H1 CLEVELAND ROBIN HILL Volume 1 of 2 102 H1 ELLIS SHATTUCK Volume 1 of 2 160 H1 NOWATA SOUTH COFFEYVILLE Volume 2 of 2 343 H1 TEXAS STRAIGHT Volume 2 of 2 501 H2 PUSHMATAHA ALBION Volume 2 of 2 444 H2 OSAGE ANDERSON Volume 2 of 2 376 H2 ELLIS ARNETT Volume 1 of 2 157 H2 POTTAWATOMIE ASHER Volume 2 of 2 430 H2 OSAGE AVANT Volume 2 of 2 377 H2 OKFUSKEE BEARDEN Volume 2 of 2 344 H2 SEQUOYAH BELFONTE Volume 1 of 2 1 H2 BAYAN BENNINGTON Volume 1 of 2 1 H2 BRYAN BENNINGTON Volume 1 of 2 117 H2 NOBLE BILLINGS Volume 1 of 2 337 H2 CRAIG <					
H1 ELLIS SHATTUCK Volume 1 of 2 160 H1 NOWATA SOUTH COFFEYVILLE Volume 2 of 2 343 H1 TEXAS STRAIGHT Volume 2 of 2 501 H2 PUSHMATAHA ALBION Volume 2 of 2 444 H2 OSAGE ANDERSON Volume 2 of 2 376 H2 ELLIS ARNETT Volume 1 of 2 157 H2 POTTAWATOMIE ASHER Volume 2 of 2 376 H2 OSAGE AVANT Volume 2 of 2 377 H2 OKFUSKEE BEARDEN Volume 2 of 2 377 H2 OKFUSKEE BEARDEN Volume 2 of 2 374 H2 SEQUOYAH BELFONTE Volume 1 of 2 1 H2 BYAN BENNINGTON Volume 1 of 2 37 H2 COTTON BIG PASTURE Volume 1 of 2 337 H2 COTGON BIG PASTURE Volume 1 of 2 337 H2 OKFUSKEE					
H1 NOWATA SOUTH COFFEYVILLE Volume 2 of 2 343 H1 TEXAS STRAIGHT Volume 2 of 2 501 H2 PUSHMATAHA ALBION Volume 2 of 2 444 H2 OSAGE ANDERSON Volume 2 of 2 376 H2 ELLIS ARNETT Volume 1 of 2 157 H2 POTTAWATOMIE ASHER Volume 2 of 2 430 H2 OSAGE AVANT Volume 2 of 2 377 H2 OKFUSKEE BEARDEN Volume 2 of 2 344 H2 SEQUOYAH BELFONTE Volume 2 of 2 476 H2 ADAIR BELL Volume 1 of 2 1 H2 BRYAN BENNINGTON Volume 1 of 2 1 H2 NOBLE BILLINGS Volume 1 of 2 117 H2 NOBLE BILLINGS Volume 2 of 2 337 H2 CRAIG BLUEJACKET Volume 1 of 2 120 H2 OKFUSKEE BOLE					
H1 TEXAS STRAIGHT Volume 2 of 2 501 H2 PUSHMATAHA ALBION Volume 2 of 2 444 H2 OSAGE ANDERSON Volume 2 of 2 376 H2 ELLIS ARNETT Volume 1 of 2 157 H2 POTTAWATOMIE ASHER Volume 2 of 2 430 H2 OSAGE AVANT Volume 2 of 2 377 H2 OKFUSKEE BEARDEN Volume 2 of 2 344 H2 SEQUOYAH BELFONTE Volume 2 of 2 476 H2 ADAIR BELL Volume 1 of 2 1 H2 BRYAN BENNINGTON Volume 1 of 2 37 H2 COTTON BIG PASTURE Volume 1 of 2 117 H2 NOBLE BILLINGS Volume 2 of 2 337 H2 CRAIG BLUEJACKET Volume 2 of 2 345 H2 OKFUSKEE BOWRING Volume 2 of 2 345 H2 MUSKOGEE BOWRING					
H2 PUSHMATAHA ALBION Volume 2 of 2 444 H2 OSAGE ANDERSON Volume 2 of 2 376 H2 ELLIS ARNETT Volume 1 of 2 157 H2 POTTAWATOMIE ASHER Volume 2 of 2 430 H2 OSAGE AVANT Volume 2 of 2 377 H2 OKFUSKEE BEARDEN Volume 2 of 2 344 H2 SEQUOYAH BELFONTE Volume 2 of 2 476 H2 ADAIR BELL Volume 1 of 2 1 H2 BRYAN BENNINGTON Volume 1 of 2 117 H2 NOBLE BILLINGS Volume 1 of 2 117 H2 NOBLE BILLINGS Volume 2 of 2 337 H2 CRAIG BLUEJACKET Volume 2 of 2 345 H2 OKFUSKEE BOLEY Volume 2 of 2 345 H2 OKFUSKEE BOLEY Volume 2 of 2 379 H2 MUSKOGEE BOYNTON					
H2 OSAGE ANDERSON Volume 2 of 2 376 H2 ELLIS ARNETT Volume 1 of 2 157 H2 POTTAWATOMIE ASHER Volume 2 of 2 430 H2 OSAGE AVANT Volume 2 of 2 377 H2 OKFUSKEE BEARDEN Volume 2 of 2 344 H2 SEQUOYAH BELFONTE Volume 2 of 2 476 H2 ADAIR BELL Volume 1 of 2 1 H2 BRYAN BENNINGTON Volume 1 of 2 37 H2 COTTON BIG PASTURE Volume 1 of 2 117 H2 NOBLE BILLINGS Volume 2 of 2 337 H2 CRAIG BLUEJACKET Volume 2 of 2 337 H2 CRAIG BLUEJACKET Volume 2 of 2 345 H2 OKFUSKEE BOLEY Volume 2 of 2 345 H2 OKFUSKEE BOLEY Volume 2 of 2 345 H2 MUSKOGEE BOWRING <td></td> <td></td> <td></td> <td></td> <td></td>					
H2 ELLIS ARNETT Volume 1 of 2 157 H2 POTTAWATOMIE ASHER Volume 2 of 2 430 H2 OSAGE AVANT Volume 2 of 2 377 H2 OKFUSKEE BEARDEN Volume 2 of 2 344 H2 SEQUOYAH BELFONTE Volume 2 of 2 476 H2 ADAIR BELL Volume 1 of 2 1 H2 BRYAN BENNINGTON Volume 1 of 2 37 H2 COTTON BIG PASTURE Volume 1 of 2 117 H2 NOBLE BILLINGS Volume 2 of 2 337 H2 CRAIG BLUEJACKET Volume 2 of 2 337 H2 OKFUSKEE BOLEY Volume 2 of 2 345 H2 OSAGE BOWRING Volume 2 of 2 345 H2 MUSKOGEE BOYNTON Volume 2 of 2 326 H2 MUSKOGEE BRAGGS Volume 2 of 2 327 H2 KAY BRAMAN					
H2 POTTAWATOMIE ASHER Volume 2 of 2 430 H2 OSAGE AVANT Volume 2 of 2 377 H2 OKFUSKEE BEARDEN Volume 2 of 2 344 H2 SEQUOYAH BELFONTE Volume 2 of 2 476 H2 ADAIR BELL Volume 1 of 2 1 H2 BRYAN BENNINGTON Volume 1 of 2 37 H2 COTTON BIG PASTURE Volume 1 of 2 117 H2 NOBLE BILLINGS Volume 2 of 2 337 H2 CRAIG BLUEJACKET Volume 1 of 2 120 H2 OKFUSKEE BOLEY Volume 2 of 2 345 H2 OKFUSKEE BOLEY Volume 2 of 2 379 H2 MUSKOGEE BOWRING Volume 2 of 2 379 H2 MUSKOGEE BRAGGS Volume 2 of 2 327 H2 KAY BRAMAN Volume 2 of 2 327 H2 KAY BRAMAN					
H2 OSAGE AVANT Volume 2 of 2 377 H2 OKFUSKEE BEARDEN Volume 2 of 2 344 H2 SEQUOYAH BELFONTE Volume 2 of 2 476 H2 ADAIR BELL Volume 1 of 2 1 H2 BRYAN BENNINGTON Volume 1 of 2 37 H2 COTTON BIG PASTURE Volume 1 of 2 117 H2 NOBLE BILLINGS Volume 2 of 2 337 H2 CRAIG BLUEJACKET Volume 2 of 2 337 H2 OKFUSKEE BOLEY Volume 2 of 2 345 H2 OKFUSKEE BOLEY Volume 2 of 2 345 H2 OKFUSKEE BOLEY Volume 2 of 2 379 H2 MUSKOGEE BOWRING Volume 2 of 2 326 H2 MUSKOGEE BRAGGS Volume 2 of 2 327 H2 KAY BRAMAN Volume 2 of 2 227 H2 SEQUOYAH BRUSHY					
H2 OKFUSKEE BEARDEN Volume 2 of 2 344 H2 SEQUOYAH BELFONTE Volume 2 of 2 476 H2 ADAIR BELL Volume 1 of 2 1 H2 BRYAN BENNINGTON Volume 1 of 2 37 H2 COTTON BIG PASTURE Volume 1 of 2 117 H2 NOBLE BILLINGS Volume 2 of 2 337 H2 CRAIG BLUEJACKET Volume 2 of 2 327 H2 OKFUSKEE BOLEY Volume 2 of 2 345 H2 OSAGE BOWRING Volume 2 of 2 379 H2 MUSKOGEE BOYNTON Volume 2 of 2 326 H2 MUSKOGEE BRAGGS Volume 2 of 2 327 H2 KAY BRAMAN Volume 1 of 2 227 H2 SEQUOYAH BRUSHY Volume 1 of 2 244 H2 OSAGE BURBANK (CLOSED) Volume 2 of 2 380 H2 ALFALFA BURLI					
H2 SEQUOYAH BELFONTE Volume 2 of 2 476 H2 ADAIR BELL Volume 1 of 2 1 H2 BRYAN BENNINGTON Volume 1 of 2 37 H2 COTTON BIG PASTURE Volume 1 of 2 117 H2 NOBLE BILLINGS Volume 2 of 2 337 H2 CRAIG BLUEJACKET Volume 1 of 2 120 H2 OKFUSKEE BOLEY Volume 2 of 2 345 H2 OSAGE BOWRING Volume 2 of 2 379 H2 MUSKOGEE BOYNTON Volume 2 of 2 326 H2 MUSKOGEE BRAGGS Volume 2 of 2 327 H2 KAY BRAMAN Volume 1 of 2 227 H2 KAY BRAMAN Volume 1 of 2 227 H2 SEQUOYAH BRUSHY Volume 2 of 2 370 H2 LATIMER BUFFALO VALLEY Volume 1 of 2 244 H2 OSAGE BURBANK (CLOS					
H2 ADAIR BELL Volume 1 of 2 1 H2 BRYAN BENNINGTON Volume 1 of 2 37 H2 COTTON BIG PASTURE Volume 1 of 2 117 H2 NOBLE BILLINGS Volume 2 of 2 337 H2 CRAIG BLUEJACKET Volume 1 of 2 120 H2 OKFUSKEE BOLEY Volume 2 of 2 345 H2 OSAGE BOWRING Volume 2 of 2 379 H2 MUSKOGEE BOYNTON Volume 2 of 2 326 H2 MUSKOGEE BRAGGS Volume 2 of 2 327 H2 KAY BRAMAN Volume 2 of 2 327 H2 KAY BRAMAN Volume 1 of 2 227 H2 SEQUOYAH BRUSHY Volume 2 of 2 477 H2 LATIMER BUFFALO VALLEY Volume 1 of 2 244 H2 OSAGE BURBANK (CLOSED) Volume 2 of 2 380 H2 ALFALFA BURLIN					
H2 BRYAN BENNINGTON Volume 1 of 2 37 H2 COTTON BIG PASTURE Volume 1 of 2 117 H2 NOBLE BILLINGS Volume 2 of 2 337 H2 CRAIG BLUEJACKET Volume 1 of 2 120 H2 OKFUSKEE BOLEY Volume 2 of 2 345 H2 OSAGE BOWRING Volume 2 of 2 379 H2 MUSKOGEE BOYNTON Volume 2 of 2 326 H2 MUSKOGEE BRAGGS Volume 2 of 2 327 H2 KAY BRAMAN Volume 1 of 2 227 H2 SEQUOYAH BRUSHY Volume 2 of 2 477 H2 LATIMER BUFFALO VALLEY Volume 1 of 2 244 H2 OSAGE BURBANK (CLOSED) Volume 2 of 2 380 H2 ALFALFA BURLINGTON Volume 1 of 2 297 H2 HUGHES CALVIN Volume 1 of 2 203 H2 LINCOLN					
H2 COTTON BIG PASTURE Volume 1 of 2 117 H2 NOBLE BILLINGS Volume 2 of 2 337 H2 CRAIG BLUEJACKET Volume 1 of 2 120 H2 OKFUSKEE BOLEY Volume 2 of 2 345 H2 OSAGE BOWRING Volume 2 of 2 379 H2 MUSKOGEE BOYNTON Volume 2 of 2 326 H2 MUSKOGEE BRAGGS Volume 2 of 2 327 H2 KAY BRAMAN Volume 1 of 2 227 H2 KAY BRAMAN Volume 2 of 2 477 H2 SEQUOYAH BRUSHY Volume 2 of 2 244 H2 OSAGE BUFFALO VALLEY Volume 1 of 2 244 H2 OSAGE BURBANK (CLOSED) Volume 2 of 2 380 H2 ALFALFA BURLINGTON Volume 1 of 2 297 H2 HUGHES CALVIN Volume 1 of 2 203 H2 HUGHES C					
H2 NOBLE BILLINGS Volume 2 of 2 337 H2 CRAIG BLUEJACKET Volume 1 of 2 120 H2 OKFUSKEE BOLEY Volume 2 of 2 345 H2 OSAGE BOWRING Volume 2 of 2 379 H2 MUSKOGEE BOYNTON Volume 2 of 2 326 H2 MUSKOGEE BRAGGS Volume 2 of 2 327 H2 KAY BRAMAN Volume 1 of 2 227 H2 SEQUOYAH BRUSHY Volume 2 of 2 477 H2 LATIMER BUFFALO VALLEY Volume 1 of 2 244 H2 OSAGE BURBANK (CLOSED) Volume 2 of 2 380 H2 ALFALFA BURLINGTON Volume 1 of 2 297 H2 HUGHES CALVIN Volume 1 of 2 203 H2 LINCOLN CARNEY Volume 1 of 2 266 H2 BECKHAM CARTER (CLOSED) Volume 1 of 2 27 H2 CADDO					
H2 CRAIG BLUEJACKET Volume 1 of 2 120 H2 OKFUSKEE BOLEY Volume 2 of 2 345 H2 OSAGE BOWRING Volume 2 of 2 379 H2 MUSKOGEE BOYNTON Volume 2 of 2 326 H2 MUSKOGEE BRAGGS Volume 2 of 2 327 H2 KAY BRAMAN Volume 1 of 2 227 H2 SEQUOYAH BRUSHY Volume 2 of 2 477 H2 LATIMER BUFFALO VALLEY Volume 1 of 2 244 H2 OSAGE BURBANK (CLOSED) Volume 2 of 2 380 H2 ALFALFA BURLINGTON Volume 1 of 2 13 H2 McCLAIN BYARS Volume 2 of 2 297 H2 HUGHES CALVIN Volume 1 of 2 203 H2 LINCOLN CARNEY Volume 1 of 2 266 H2 BECKHAM CARTER (CLOSED) Volume 1 of 2 27 H2 CADDO CEMENT Volume 1 of 2 48					
H2 OKFUSKEE BOLEY Volume 2 of 2 345 H2 OSAGE BOWRING Volume 2 of 2 379 H2 MUSKOGEE BOYNTON Volume 2 of 2 326 H2 MUSKOGEE BRAGGS Volume 2 of 2 327 H2 KAY BRAMAN Volume 1 of 2 227 H2 SEQUOYAH BRUSHY Volume 2 of 2 477 H2 LATIMER BUFFALO VALLEY Volume 1 of 2 244 H2 OSAGE BURBANK (CLOSED) Volume 2 of 2 380 H2 ALFALFA BURLINGTON Volume 1 of 2 13 H2 McCLAIN BYARS Volume 2 of 2 297 H2 HUGHES CALVIN Volume 1 of 2 203 H2 LINCOLN CARNEY Volume 1 of 2 266 H2 BECKHAM CARTER (CLOSED) Volume 1 of 2 27 H2 CADDO CEMENT Volume 1 of 2 48					
H2 OSAGE BOWRING Volume 2 of 2 379 H2 MUSKOGEE BOYNTON Volume 2 of 2 326 H2 MUSKOGEE BRAGGS Volume 2 of 2 327 H2 KAY BRAMAN Volume 1 of 2 227 H2 SEQUOYAH BRUSHY Volume 2 of 2 477 H2 LATIMER BUFFALO VALLEY Volume 1 of 2 244 H2 OSAGE BURBANK (CLOSED) Volume 2 of 2 380 H2 ALFALFA BURLINGTON Volume 1 of 2 13 H2 McCLAIN BYARS Volume 2 of 2 297 H2 HUGHES CALVIN Volume 1 of 2 203 H2 LINCOLN CARNEY Volume 1 of 2 266 H2 BECKHAM CARTER (CLOSED) Volume 1 of 2 27 H2 CADDO CEMENT Volume 1 of 2 48					
H2MUSKOGEEBOYNTONVolume 2 of 2326H2MUSKOGEEBRAGGSVolume 2 of 2327H2KAYBRAMANVolume 1 of 2227H2SEQUOYAHBRUSHYVolume 2 of 2477H2LATIMERBUFFALO VALLEYVolume 1 of 2244H2OSAGEBURBANK (CLOSED)Volume 2 of 2380H2ALFALFABURLINGTONVolume 1 of 213H2McCLAINBYARSVolume 2 of 2297H2HUGHESCALVINVolume 1 of 2203H2LINCOLNCARNEYVolume 1 of 2266H2BECKHAMCARTER (CLOSED)Volume 1 of 227H2CADDOCEMENTVolume 1 of 248					
H2MUSKOGEEBRAGGSVolume 2 of 2327H2KAYBRAMANVolume 1 of 2227H2SEQUOYAHBRUSHYVolume 2 of 2477H2LATIMERBUFFALO VALLEYVolume 1 of 2244H2OSAGEBURBANK (CLOSED)Volume 2 of 2380H2ALFALFABURLINGTONVolume 1 of 213H2McCLAINBYARSVolume 2 of 2297H2HUGHESCALVINVolume 1 of 2203H2LINCOLNCARNEYVolume 1 of 2266H2BECKHAMCARTER (CLOSED)Volume 1 of 227H2CADDOCEMENTVolume 1 of 248					
H2 KAY BRAMAN Volume 1 of 2 227 H2 SEQUOYAH BRUSHY Volume 2 of 2 477 H2 LATIMER BUFFALO VALLEY Volume 1 of 2 244 H2 OSAGE BURBANK (CLOSED) Volume 2 of 2 380 H2 ALFALFA BURLINGTON Volume 1 of 2 13 H2 McCLAIN BYARS Volume 2 of 2 297 H2 HUGHES CALVIN Volume 1 of 2 203 H2 LINCOLN CARNEY Volume 1 of 2 266 H2 BECKHAM CARTER (CLOSED) Volume 1 of 2 27 H2 CADDO CEMENT Volume 1 of 2 48					
H2 SEQUOYAH BRUSHY Volume 2 of 2 477 H2 LATIMER BUFFALO VALLEY Volume 1 of 2 244 H2 OSAGE BURBANK (CLOSED) Volume 2 of 2 380 H2 ALFALFA BURLINGTON Volume 1 of 2 13 H2 McCLAIN BYARS Volume 2 of 2 297 H2 HUGHES CALVIN Volume 1 of 2 203 H2 LINCOLN CARNEY Volume 1 of 2 266 H2 BECKHAM CARTER (CLOSED) Volume 1 of 2 27 H2 CADDO CEMENT Volume 1 of 2 48					
H2 LATIMER BUFFALO VALLEY Volume 1 of 2 244 H2 OSAGE BURBANK (CLOSED) Volume 2 of 2 380 H2 ALFALFA BURLINGTON Volume 1 of 2 13 H2 McCLAIN BYARS Volume 2 of 2 297 H2 HUGHES CALVIN Volume 1 of 2 203 H2 LINCOLN CARNEY Volume 1 of 2 266 H2 BECKHAM CARTER (CLOSED) Volume 1 of 2 27 H2 CADDO CEMENT Volume 1 of 2 48					
H2OSAGEBURBANK (CLOSED)Volume 2 of 2380H2ALFALFABURLINGTONVolume 1 of 213H2McCLAINBYARSVolume 2 of 2297H2HUGHESCALVINVolume 1 of 2203H2LINCOLNCARNEYVolume 1 of 2266H2BECKHAMCARTER (CLOSED)Volume 1 of 227H2CADDOCEMENTVolume 1 of 248		~			
H2ALFALFABURLINGTONVolume 1 of 213H2McCLAINBYARSVolume 2 of 2297H2HUGHESCALVINVolume 1 of 2203H2LINCOLNCARNEYVolume 1 of 2266H2BECKHAMCARTER (CLOSED)Volume 1 of 227H2CADDOCEMENTVolume 1 of 248					
H2McCLAINBYARSVolume 2 of 2297H2HUGHESCALVINVolume 1 of 2203H2LINCOLNCARNEYVolume 1 of 2266H2BECKHAMCARTER (CLOSED)Volume 1 of 227H2CADDOCEMENTVolume 1 of 248			` ,		
H2HUGHESCALVINVolume 1 of 2203H2LINCOLNCARNEYVolume 1 of 2266H2BECKHAMCARTER (CLOSED)Volume 1 of 227H2CADDOCEMENTVolume 1 of 248					
H2LINCOLNCARNEYVolume 1 of 2266H2BECKHAMCARTER (CLOSED)Volume 1 of 227H2CADDOCEMENTVolume 1 of 248					
H2BECKHAMCARTER (CLOSED)Volume 1 of 227H2CADDOCEMENTVolume 1 of 248					
H2 CADDO CEMENT Volume 1 of 2 48					
			` ,		

Community				Page
Group	County	District	Book	Number
H2	JOHNSTON	COLEMAN	Volume 1 of 2	219
H2	COAL	COTTONWOOD	Volume 1 of 2	104
H2	ADAIR	DAHLONEGAH	Volume 1 of 2	3
H2	CANADIAN	DARLINGTON	Volume 1 of 2	57
H2	TILLMAN	DAVIDSON	Volume 2 of 2	505
H2	GRANT	DEER CREEK-LAMONT	Volume 1 of 2	189
H2	KINGFISHER	DOVER	Volume 1 of 2	235
H2	JACKSON	DUKE	Volume 1 of 2	211
H2	HUGHES	DUSTIN	Volume 1 of 2	204
H2	JACKSON	ELDORADO	Volume 1 of 2	212
H2	BECKHAM	ERICK	Volume 1 of 2	29
H2	LE FLORE	FANSHAWE	Volume 1 of 2	251
H2	ELLIS	FARGO	Volume 1 of 2	158
H2	ATOKA	FARRIS	Volume 1 of 2	18
H2	CIMARRON	FELT	Volume 1 of 2	94
H2	McCURTAIN	FOREST GROVE	Volume 2 of 2	307
H2	BEAVER	FORGAN	Volume 1 of 2	25
H2	WOODWARD	FORT SUPPLY	Volume 2 of 2	540
H2	WOODS	FREEDOM	Volume 2 of 2	538
H2	ELLIS	GAGE	Volume 1 of 2	159
H2	McCURTAIN	GLOVER	Volume 2 of 2	308
H2	CHOCTAW	GOODLAND	Volume 1 of 2	88
H2	TEXAS	GOODWELL	Volume 2 of 2	496
H2	CADDO	GRACEMONT	Volume 1 of 2	51
H2	OKFUSKEE	GRAHAM	Volume 2 of 2	346
H2	STEPHENS	GRANDVIEW	Volume 2 of 2	493
H2 H2	CHOCTAW ADAIR	GRANT GREASY	Volume 1 of 2	89
H2 H2	LOVE	GREENVILLE	Volume 1 of 2 Volume 2 of 2	4 278
H2	CREEK	GYPSY	Volume 1 of 2	129
H2	ROGER MILLS	HAMMON	Volume 2 of 2	452
H2	McINTOSH	HANNA	Volume 2 of 2	320
H2	TEXAS	HARDESTY	Volume 2 of 2	498
H2	ATOKA	HARMONY	Volume 1 of 2	19
H2	PITTSBURG	HAYWOOD	Volume 2 of 2	412
H2	COMANCHE	INDIAHOMA	Volume 1 of 2	114
H2	PAWNEE	JENNINGS	Volume 2 of 2	398
H2	SEMINOLE	JUSTICE	Volume 2 of 2	467
H2	KAY	KAW CITY	Volume 1 of 2	228
H2	DELAWARE	KENWOOD	Volume 1 of 2	150
H2	CIMARRON	KEYES	Volume 1 of 2	95
H2	HASKELL	KINTA	Volume 1 of 2	199
H2	ATOKA	LANE	Volume 1 of 2	20
H2	LE FLORE	LE FLORE	Volume 1 of 2	255
H2	DELAWARE	LEACH	Volume 1 of 2	151
H2	OKMULGEE	LIBERTY	Volume 2 of 2	369
H2	KINGFISHER	LOMEGA	Volume 1 of 2	238
H2	KIOWA	LONE WOLF	Volume 1 of 2	241

Community				Page
Group	County	District	Book	Number
H2	CADDO	LOOKEBA SICKLES	Volume 1 of 2	54
H2	CHEROKEE	LOST CITY	Volume 1 of 2	78
H2	CHEROKEE	LOWREY	Volume 1 of 2	79
H2	JOHNSTON	MANNSVILLE	Volume 1 of 2	220
H2	SEQUOYAH	MARBLE CITY	Volume 2 of 2	482
H2	PONTOTOC	McLISH	Volume 2 of 2	425
H2	JOHNSTON	MILBURN	Volume 1 of 2	221
H2	CREEK	MILFAY	Volume 1 of 2	134
H2	JOHNSTON	MILL CREEK	Volume 1 of 2	222
H2	LE FLORE	MONROE	Volume 1 of 2	256
H2	HUGHES	MOSS	Volume 1 of 2	206
H2	PUSHMATAHA	MOYERS	Volume 2 of 2	447
H2	PUSHMATAHA	NASHOBA	Volume 2 of 2	448
H2	CHEROKEE	NORWOOD	Volume 1 of 2	80
H2	COAL	OLNEY	Volume 1 of 2	105
H2	JACKSON	OLUSTEE	Volume 1 of 2	214
H2	TEXAS	OPTIMA	Volume 2 of 2	500
H2	MAYES	OSAGE	Volume 2 of 2	291
H2	KAY	PECKHAM	Volume 1 of 2	231
H2	CHEROKEE	PEGGS	Volume 1 of 2	81
H2	PONTOTOC	PICKETT-CENTER	Volume 2 of 2	426
H2	PITTSBURG	PITTSBURG	Volume 2 of 2	417
H2	CIMARRON	PLAINVIEW	Volume 1 of 2	96
H2	POTTAWATOMIE	PLEASANT GROVE	Volume 2 of 2	439
H2	SEMINOLE	PLEASANT GROVE	Volume 2 of 2	470
H2	JOHNSTON	RAVIA	Volume 1 of 2	223
H2	LATIMER	RED OAK	Volume 1 of 2	246
H2	CANADIAN	RIVERSIDE	Volume 1 of 2	62
H2	ADAIR Maintoch	ROCKY MOUNTAIN	Volume 1 of 2	7
H2	McINTOSH SEMINOLE	RYAL	Volume 2 of 2	322
H2	SEMINOLE	SASAKWA	Volume 2 of 2	471
H2 H2	OKMULGEE CHEROKEE	SCHULTER SHADY GROVE	Volume 2 of 2 Volume 1 of 2	373 82
н2 Н2	LE FLORE	SHADY POINT	Volume 1 of 2	260
н2 Н2	ADAIR	SKELLY	Volume 1 of 2	8
H2	CHOCTAW	SOPER	Volume 1 of 2	91
H2	MAYES	SPAVINAW	Volume 2 of 2	294
H2	CARTER	SPRINGER	Volume 1 of 2	71
H2	McINTOSH	STIDHAM	Volume 2 of 2	323
H2	ATOKA	STRINGTOWN	Volume 1 of 2	21
H2	HUGHES	STUART	Volume 1 of 2	207
H2	ROGER MILLS	SWEETWATER	Volume 2 of 2	455
H2	CHOCTAW	SWINK	Volume 1 of 2	92
H2	DEWEY	TALOGA	Volume 1 of 2	155
H2	PITTSBURG	TANNEHILL	Volume 2 of 2	420
H2	JEFFERSON	TERRAL	Volume 1 of 2	217
H2	McCURTAIN	TOM	Volume 2 of 2	314
H2	COAL	TUPELO	Volume 1 of 2	106

Community				
Group	County	District	Book	Number
Н2	OTTAWA	TURKEY FORD	Volume 2 of 2	395
H2	PUSHMATAHA	TUSKAHOMA	Volume 2 of 2	450
H2	MUSKOGEE	WAINWRIGHT	Volume 2 of 2	334
H2	GRANT	WAKITA	Volume 1 of 2	192
H2	JOHNSTON	WAPANUCKA	Volume 1 of 2	225
H2	WASHITA	WASHITA HEIGHTS	Volume 2 of 2	536
H2	McCURTAIN	WATSON	Volume 2 of 2	316
H2	CRAIG	WHITE OAK	Volume 1 of 2	124
H2	LINCOLN	WHITE ROCK	Volume 1 of 2	273
H2	HASKELL	WHITEFIELD	Volume 1 of 2	202
H2	LE FLORE	WHITESBORO	Volume 1 of 2	263
H2	MAYES	WICKLIFFE	Volume 2 of 2	295
H2	OSAGE	WYNONA	Volume 2 of 2	388
H2	TEXAS	YARBROUGH	Volume 2 of 2	504
H2	CARTER	ZANEIS	Volume 1 of 2	73



Breakdown of Oklahoma Cost Accounting System (OCAS) Codes Included in each of the Eight ALL FUNDS Expenditure Areas

1) INSTRUCTION INSTRUCTION (1000 Series)

2) STUDENT SUPPORT SUPPORT SERVICES (2000 Series)

SUPPORT SERVICES - STUDENTS (2100)

Attendance and Social Work Services

Guidance Services Health Services

Psychological Educational Individual Services Speech Pathology and Audiology Services

Other Support Services

3) INSTR. SUPPORT SUPPORT SERVICES (2000 Series)

SUPPORT SERVICES - INSTRUCTIONAL STAFF (2200)

Improvement of Instruction Services Educational Media Services Other Support Services - Instr. Staff

4) DISTRICT ADMIN. SUPPORT SERVICES (2000 Series)

SUPPORT SERVICES - GENERAL ADMINISTRATION (2300)

Board of Education Services Executive Administration Services Special Area Administration Services

5) SCHOOL ADMIN. SUPPORT SERVICES (2000 Series)

SUPPORT SERVICES - SCHOOL ADMINISTRATION (2400)

Office of the Principal Services (Independent Districts)

Other Support Services

6) DISTRICT SUPPORT SUPPORT SERVICES (2000 Series)

SUPPORT SERVICES - BUSINESS (2500)

Fiscal Services Internal Services

OPERATION AND MAINTENANCE OF PLANT SERVICES (2600)

Supervision of Operation and Maintenance of Plant Services

Operation of Buildings Services Care and Upkeep of Grounds Services Care and Upkeep of Equipment Services

Vehicle Operation and Maint. Services (Not Student Trans.)

Security Services

Asbestos Abatement Services

Other Operation and Maintenance of Plant Services

STUDENT TRANSPORTATION SERVICES (2700)

Supervision of Student Transportation Services

Vehicle Operation Services

Monitoring Services

Vehicle Servicing and Maintenance Services Other Student Transportation Services

SUPPORT SERVICES - CENTRAL (2800)

Planning, Research, Development, and Evaluation Services

Information Services Staff Services

Data Processing Services

OTHER SUPPORT SERVICES (2900)

Continued on Next Page

7) DEBT SERVICE

OTHER OUTLAYS (5000 Series) DEBT SERVICE (5100)

8) OTHER

OPERATION OF NON-INSTRUCTIONAL SERVICES (3000 Series) CHILD NUTRITION PROGRAMS OPERATIONS (3100)

Supervision of Child Nutrition Programs Operations

Food Preparation and Dispensing Services Food and Supplies Delivery Services

Other Direct and/or Related Child Nutrition Programs

Food Procurement Services Non-Reimbursable Services

Nutrition Education and Staff Development Other Child Nutrition Programs Operations

OTHER ENTERPRISE SERVICES OPERATIONS (3200)

COMMUNITY SERVICES OPERATIONS (3300)

Supervision of Community Services Operations

Other Community Services Operations

FACILITIES ACQUISITION AND CONSTR. SERV. (4000 Series)

SUPERVISION OF FACILITIES ACQUISITION AND CONSTR. (4100)

SITE ACQUISITION SERVICES (4200) SITE IMPROVEMENT SERVICES (4300)

ARCHITECTURE AND ENGINEERING SERVICES (4400)

EDUCATIONAL SPECIFICATION DEVELOPMENT SERVICES (4500) BUILDING ACQUISITION AND CONSTRUCTION SERVICES (4600)

BUILDING IMPROVEMENT SERVICES (4700)

OTHER FACILITIES ACQUISITION AND CONSTR. SERVICES (4900)

OTHER OUTLAYS (5000 Series)

PRIVATE NON-PROFIT SCHOOLS (5500)

OTHER USES (7000 Series)

SCHOLARSHIPS (7100) STUDENT AID (7200) STAFF AWARDS (7300)

WORKER'S COMPENSATION CLAIMS (7400)

TORT LIABILITY CLAIMS (7500) MEDICAL CARE CLAIMS (7600)

FLEX BENEFITS (7700)

LONG-TERM DISABILITY CLAIMS (7800)

OTHER (7900)

REPAYMENT (8000 Series)